





KPS PETROL PIPE SYSTEM™



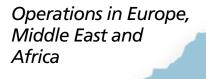
FIBRELITE™



OPW TANK GAUGES









OPW EMEA Headquarters OPW Nordic

OPW Sweden AB Box 70 736 22 Kungsör Sweden +46 227 422 00

2 OPW Czech Republic

Dover CR spol. s.r.o. Prumyslova 4 431 51 Klasterec nad Ohri Czech Republic +420 474 624 025

3 OPW UK

KPS UK
Unit 2, Mid Suffolk Business Park
Progress Way, Eye
Suffolk IP23 7HU
United Kingdom
+44 13 870 725

OPW France

KPS France
73 avenue Carnot
FR-94230 Cachan
France
+33 1 4663 0400

6 OPW Ibéria

Avda. Diagonal Plaza 14 Nave 41, Polígono Industrial Plaza ES-50197 Zaragoza Spain +34 876 76 8928

6 OPW CIS

Gilyarovskogo str. 4, office 303 Moscow 129090 Russia +7 495 287 96 99

OPW Slovakia

KPS CEE s.r.o Antolská 4 SK-85107 Bratislava Slovakia +42 1 911 886 613

8 OPW FMS Poland

PetroVend of Poland Inc. 32-086 Wegrzce 101, Krákow Poland +48 12 4106600

OPW Retail Fueling

Components and products to protect the environment and the consumer at retail fueling sites for conventional and alternative fuels.

OPW Electronic Systems

Innovative electronic tank gauges and fuel control systems to ensure customers know how much fuel they have and where it is going. Also, Automated Vehicle Wash Systems.

OPW Chemical & Industrial

Safe and efficient loading and unloading of critical hazardous chemicals: loading arms, swivel joints, sight flow indicators, quick and dry disconnect couplers, and safety breakaways.

OPW Transportation

Components and systems for use on Tank Trucks and Rail Tank Cars to ensure the safe handling, loading, transport and unloading of hazardous bulk products, including: petroleum, chemical and dry bulk cargo.















The Easy Choice

We offer you the most comprehensive, high-quality product range on the market. Our portfolio includes top brands such as KPS™, Fibrelite™, SiteSentinel® and AVANCE™. The new organization for Europe, the Middle East and Africa will serve you in any of the 19 languages we speak. Our technical support will train and support installers and service personnel. The design team will assist with drawings and specifications – and our customer service will ship your orders with a smile.

Welcome to OPW.



TABLE OF CONTENTS

UNDERGROUND STORAGE TANK EQUIPMENT—5

Fill Pipe Connection Equipment	6	Tank Venting Equipment	7
Overfill Prevention and In-Tank Equipment	6	Shut-off, Shear Valves and Check Valves	7
PIPING SYSTEMS—9			
KPS™ 125/110 mm 4" Secondary Containment Piping	10	KPS™ 54 mm 1-1/2" Primary Piping	22
KPS™ 75/63 mm 2" Secondary Containment Piping		KPS™ 32 mm 1" Primary Piping	
KPS™ 40/32 mm 1-1/2" Secondary Containment Piping		KPS™ Conduits	
KPS™ 110 mm 4" Primary Piping	17	KPS™ Tools and Equipment	26
KPS™ 90 mm 3" Primary Piping	18	Flexworks	28
KPS™ 63 mm 2" Primary Piping	20		
COVERS & CONTAINMENT—29			
Fibrelite™ Covers	30	Fibrelite™ Remote Fill Sumps	35
Fibrelite™ Tank Sumps for GRP Tanks	31	Fibrelite™ Underground Enclosures	
Fibrelite™ Tank Sumps for Steel Tanks	32	Spill Containers	37
Fibrelite™ Tank Sumps to fit Manway Lids	33	Fibrelite™ Entry Seals	37
Fibrelite™ Dispenser Sumps	34	Fibrelite™ Accessories	38
DISPENSING EQUIPMENT—39			
AVANCE™ Conventional and Vapor Recovery Nozzles	40	OPW Conventional Nozzles	44
AVANCE™ High-flow Nozzles		OPW Conventional Swivels, Breakaways & Accessories	
AVANCE™ Conventional and High-flow Swivels		OPW Vapor Recovery Nozzles	
AVANCE™ Conventional and Vapor Recovery Hoses	43	OPW Vapor Recovery Swivels & Breakaways	
VAPOR RECOVERY SYSTEMS—47			
Vaporsaver	48	Total Vapor Solution	48
Central Vacuum Systems			
CNG EQUIPMENT—49			
	F0	Assessation	F0
Nozzles In-line Breakaways and Hoses		Accessories	50
IT IIIC Dreakaways and 1103e3	50		
LPG EQUIPMENT—53			
KPS™ LPG Piping	54	Breakaways and Accessories	55
Nozzles	55	Tank Gauging Probes	55
ELECTRONIC FUEL MANAGEMENT	SYSTI	EMS—57	
			C 1
SiteSentinel® Integra 100™ System		SiteSentinel® Magnetostrictive Probes SiteSentinel® Flex Probes	
SiteSentinel® Integra 500™ System SiteSentinel® Nano™ System		SiteSentinel® Sensors	
SiteSentinel® iTouch™ System		Line Leak Detection	
SiteSentinel® iSite™ System			03

Our Promise...

Provide the Best Fueling Solutions for Our Customers




Local Presence

OPW has multiple Customer Service Centers and warehouses in Europe in order to provide best possible service and delivery times. Between us, we speak 19 different languages, so chances are good we can provide you service in your native language.



Product Range

















The combined OPW, KPS™ and Fibrelite™ product range is one of the more compelling on the market. Not only can we offer pretty much everything you need for your filling station, we also have the top brands and the top quality products that you want now from a single source!

The OPW brand portfolio includes brands such as KPS™, Fibrelite™, SiteSentinel® Integra™, iTouch™ and Nano™, AVANCE™ and PetroVend™. Our sales representatives can offer you solutions based on the broadest product range on the market. This catalog is an attempt to show you some of the products and services we offer. For additional products contact your OPW sales representative or your nearest OPW Customer Service Center.

OPW products may hold one or more listings or certifications with the following agencies:



















OPW is a member of the following associations:








of Truck Stop Operators



NATIONAL COUNCIL OF WEIGHTS AND MEASURES

National Association of Convenience Stores



German Czech Dutch Slovak French Gre Italian Serbian Arabic Polish English Serbiar

Technical Support

Our technical support offers training and certification of installers, service technicians, designers and engineers.

The KPS installer training program has certified more than 3,000 installers worldwide and is run in a multitude of different languages so that non-English speaking participants can have the training in their native language. Technicians



installing our SiteSentinel tank gauging systems have access to online training for different consoles and software systems. By requesting certified and trained installers and technicians, fuel retailers can make sure they are getting good installations and proper service – every time. Our support personnel will also go on site to assist first time installers or to help solve practical problems. We are always available to help you get things right, by phone, email or face to face.





Design Services

The OPW design team can develop customized specifications and standards for retailers or provide detailed, station-specific installation drawings. Detailed installation drawings simplifies the work on site. Any potential problems with interfacing products are identified at an early stage when they can easily be resolved. Improvised solutions that may compromise installation quality – or installation standstills – can be avoided entirely.

OPW designers can also provide training for in-house or third party design engineers that want to improve understanding of good installation principles in order to increase installation quality or save costs by optimizing product choice.



Underground Storage Tank Equipment

Fill Pipe Connection Equipment



Article Number	Description
633T-8075	4" Fill Pipe Adaptor, Aluminum Hard Coat Adaptor with Lugs
633T-8060	3x3" Fill Pipe Adaptor
633ABS-6300	3" Adaptor with Female Threads
633ABS-6400	4" Adaptor with Female Threads
633F-BR25	2 1/2" NPT Kamlok
633AST-0400	4x4" Kamlok
1611AVL-4X3	4"GR, 3" BSP Vapor Recovery Adaptor
1611AV-1605	3" Vapor Recovery Adaptor
1611AVL-EC	3" GR, 3" BSP Vapor Recovery Adaptor
1611VRB	4" GR, 3" BSP Vapor Recovery Adaptor
634B-6300	3" Cap
634B-6250	2 -1/2" Cap
634B-0180	4" Kamlok, Dust Plug
634B-BR25	2 -1/2" Kamlok, Twim-Kam
634TE-7085	3" Cap
634TT-7085-EVR	4" Cap
1711-7000	4"Cap
1711T-7085-EVR	3" Cap



Overfill Prevention and In-tank Equipment

Article Number	Description
6150-4004	4" Overfill Valve, 4x5ft
61SO-4BYE	4" Overfill Valve, 4x5ft, No Tubes, Lower O-ring
71SO-400C	4" Vapor-Tight Overfill Valve
71SO-410C	4" Vapor-Tight Overfill Valve
53VL-0060	2" Ball Float. 6 1/8" long. No Cage
53VL-0050	2" Ball Float. 5 1/8" long. No Cage
53VML-0120	2" Ball Float. 12" long. No Cage
61JSK-4RMT	Jack Screw Kit For Remote Application
CN19372ML	Supporting Cage 61-50 4"



Tank Venting Equipment

4		
		ı
	٦	7
	đ	Ы
	9	

Article Number	Description
623V-2203	2" NPT, Pressure/Vacuum Vent, 3" WC
523V-1100	2", Pressure/Vacuum Vent, 8 oz
523V-3100	3", Pressure/Vacuum Vent, 8oz
23-0055	3", Open Atmospheric Vent
23-0045	1-1/2" Female, Open Atmospheric Vent
23-0044	1-1/2", Open Atmospheric Vent
23-0033	2", Open Atmospheric Vent
23-0034	2", Open Atmospheric Vent

60V DEF Shear Valve

1-1/2" BSP, Angle check valve

2" BSP, Angle check valve



Shut-off Valve	es, Shear Valves and Check Valves
Article Number	Description
10P-0152L	1-1/2" BSP, 10 Plus Shut Off Valve, Double Poppet
10P-0152	1–1/2" NPT, 10 Plus Shut Off Valve, Double Poppet
10BF-570L	1-1/2" BSP, Shut Off Valve, Single Poppet, Female Top
10BFP-571L	1–1/2" BSP, Shut Off Valve, Double Poppet, Female Top
10BM-580L	1-1/2" BSP, Shut Off Valve, Single Poppet, Male Top
10BM-5825	1-1/2" NPT, Shut Off Valve, Single Poppet, Male Top
10BHMP-5830	1-1/2" NPT, Shut Off Valve, Double Poppet, Male Top
10BU-5925	1-1/2" NPT, Shut Off Valve, Single Poppet, Union Top
10BU-590L	1-1/2" BSP, Shut Off Valve, Single Poppet, Union Top
10RMP-2004	2" NPT, Shut Off Valve, Double Poppet, Male Top
70-007L	1-1/2" BSP, Vertical Check Valve
70S-0075	Check valve with stablizer and test port
60VP-101L	1" BSP, Vapor saver emergency valve
60VSP-1001	1 x 1-1/2", Vaporline shear valve, poppeted





60V-DEF

14NL

14NL-2

Threads Overview

ISO – BSP Pipe Thread Chart

Thread type	ISO 7	BSP (British Standard Pipe Thread)
Tapered male	R	BSPT male
Tapered female	Rc	BSPT female
Parallel male	G male or Rs	BSPP male or BSP male
Parallel female	G female or Rp	BSPP female or BSP female

NPT Pipe Thread Chart

Thread type	NPT (National Pipe Thread Taper)	
Tapered male	NPT male or MPT or MIP	
Tapered female	NPT female or FPT or FIP	







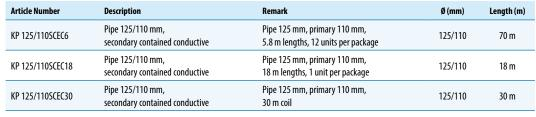
PIPING

KPS™ 125/110 mm 4" Secondary Containment Piping

Pipe

Conductive petrol pipes with permeation barrier and secondary containment





Approved according to EN 14125, German standard, EN 13463-1, UL 971, IP2 and ATEX 137 (directive 1999/92/EC).



Conductive connectors for pipe joints


Article Number	Description	Remark	Ø (mm)	Pack Size
KP CC-110	Conductor 110 mm, conductive		110	24

Connectors used to bridge joints thereby maintaining conductivity throughout the pipe system. Patented design.

Welding Sockets

Welding sockets for secondary containment





Termination Fittings





v			
١.			
9			
L			
	ı		
	,		
2	ė		

Article Number	Description	Remark	Ø (mm)	Pack Size
KPT125/110SC2A	Termination fitting 125/110 mm	With swiveling elbow test port fitting	125/110	8
KP T125/110SC2B	Termination fitting 125/110 mm	With straight test port fitting.	125/110	8
KP T125/110SC04	Termination fitting 125/110 mm	With plastic plug that seals the test port	125/110	8
KP T90025	Ball valve 1/4" for test port	For KPT model 04		1
KPT125/110B	Termination fitting 125/110 mm	No test port, for burial in soil	125/110	8

Bends, Elbows and Tees

Conductive secondary contained bends and elbows with permeation barrier

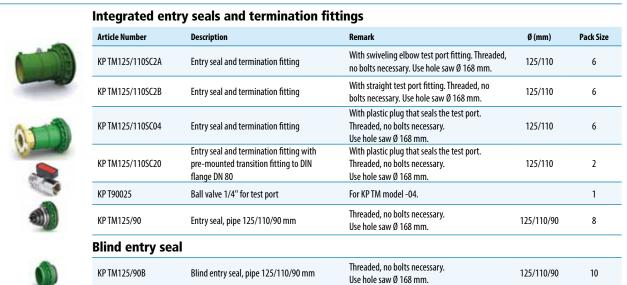


Article Number	Description	Remark	Ø (mm)	Pack Size
KP 3-125/110SCEC	Bend 90° 125/110 mm, secondary contained conductive		125/110	1
KP 33-125/110SCC	Moulded elbow 90° 125/110 mm, secondary contained conductive	Sharp radius	125/110	4
KP 4-125/110SCEC	Bend 45° 125/110 mm, secondary contained conductive		125/110	1
Conductive weldable elbows				

Conductive	weldable	elbows

KP 24-110C02	Elbow 45° 110 mm, conductive	Weldable	110	6
Conductive tee	with permeation barrier			
KP 8-110FC03	Tee 110 mm, conductive	Equal tee	110	10

Entry Seals



Transition Fittings

Article Number	Description	Remark	Ø (mm)
KP C17-110F	Transition fitting 110 mm, steel	4" BSPT female / Rc 4"	110
KP C17-110FL	Transition fitting 50 cm stub, 110 mm, steel	4" BSPT female / Rc 4"	110
KP C17-110/90F	Transition fitting 110/90 mm, reduced, steel	3" BSPT female / Rc 3"	110/90
Male transitio	on fittings, conductive, plastic	to steel	
KP C17-110M	Transition fitting 110 mm, steel	4" BSPT male / R 4"	110
KP C17-110ML	Transition fitting 50 cm stub, 110 mm, steel	4" BSPT male / R 4"	110
KP C17-110/90M	Transition fitting 110/90 mm, reduced, steel	3" BSPT male / R 3"	110/90
Female transi	tion flange fittings, with spac	er, conductive, plastic t	to steel
KP C16-110F	Transition fitting 110 mm, steel	4" BSPT female / Rc 4"	110
KP C16-110FL	Transition fitting 50 cm stub, 110 mm, steel	4" BSPT female / Rc 4"	110
KP C16-110/90F	Transition fitting 110/90 mm, reduced, steel	3" BSPT female / Rc 3"	110/90
Male transitio	on flange fittings, with spacer,	, conductive, plastic to	steel
KP C16-110M	Transition fitting 110 mm, steel	4" BSPT male / R 4"	110
KP C16-110ML	Transition fitting 50 cm stub, 110 mm, steel	4" BSPT male / R 4"	110
KP C16-110/90M	Transition fitting 110/90 mm, reduced, steel	3" BSPT male / R 3"	110/90
Conductive st	ub flanges, DIN flanges and g	askets for pipe termin	ation
KP C20-110	Stub flange, DIN flange and gasket 110 mm, steel		110
KP C20-110L	Stub flange, 50 cm stub, DIN flange and gasket 110 mm, steel		110
KP W6-110	Separate threaded DIN flange 110 mm, steel	BSPT 4" female / Rc 4"	110
Separate flange in stail	nless steel available upon request		
Compression	transition fittings, conductive	, plastic to steel	
KP C14-110M	Transition fitting, 110 mm, brass	4" BSPT male / R 4"	110

Transition Fittings (continued)

Flange fittings



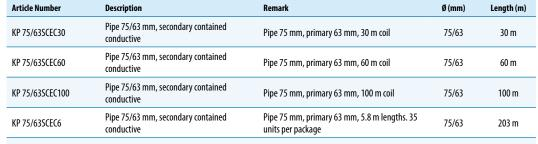
Article Number	Description	Remark	Ø (mm)	Pack Size
KP F16-110MM	Flange fitting	4" BSPT male-male / R-R 4"	110	1
KP F16-110MF	Flange fitting	4" BSPT male-female / R-Rc 4"	110	1
KP F16-110FF	Flange fitting	4" BSPT female-female / Rc-Rc 4"	110	1

Pipe

KPS™ 75/63 mm 2" Secondary Containment Piping

Conductive petrol pipes with permeation barrier and secondary containment





Approved according to EN 14125, German standard, EN 13463-1, UL 971, IP2 and ATEX 137 (directive 1999/92/EC).



Conductive connectors for pipe joints

Article Number	Description	Remark	Ø (mm)	Pack Size
KP CC-63	Conductor 63 mm, conductive		63	30
Connectors used to br	idae ioints thereby maintainina conductivity throua	shout the pipe system. Patented desian.		

Welding Sockets



Welding sockets for secondary containment

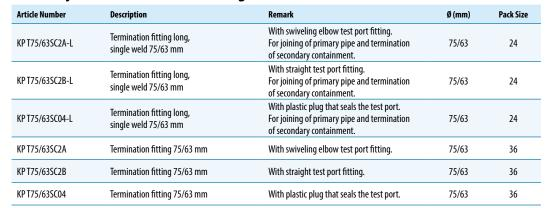
Article Number	Description	Remark	Ø (mm)	Pack Size
KP 2-75/63SC	Integrated welding socket 75/63 pipe, secondary contained		75/63	18
KP 2-75/63SCA	Integrated welding socket 75/63 pipe, 360° secondary contained		75/63	18
KP 2-63	Welding socket 63 mm		63	45
KP 2-63R	Welding socket 63 mm, no nine ston	Slides over the nine	63	1



Termination Fittings

Secondary contained termination fittings









Article Number	Description	Remark	Ø (mm)	Pack Size
KP T90025	Ball valve 1/4" for test port	For KPT model 04.		1
KP T75/63B-L	Termination fitting long 75/63 mm	No test port. For burial in soil. For joining of primary pipe and termination of secondary containment.	75/63	24
KP T75/63B	Termination fitting 75/63 mm	No test port. For burial in soil.	75/63	36

Bends, Elbows and Tees

Conductive so	econdary contained bends an	d elbows with permeat	tion barrier	
Article Number	Description	Remark	Ø (mm)	Pack Size
KP 3-75/63SCEC	Bend 90° 75/63 mm, secondary contained conductive		75/63	1
KP 4-75/63SCEC	Bend 45° 75/63 mm, secondary contained conductive		75/63	1
Conductive se	econdary contained tees with	permeation barrier		
KP 8-75/63SC	Tee 75/63 mm, secondary contained conductive	Equal tee	75/63	6
KP 28-75/63SCA	Tee 75/63 mm, secondary contained conductive with pre-mounted KP 2-75/63SCA welding sockets	Equal tee, weldable	75/63	1
Conductive w	eldable elbows			
KP 23-63EC	Elbow 90° 63 mm, conductive	Weldable	63	10
KP 24-63EC	Elbow 45° 63 mm, conductive	Weldable	63	12
Conductive to	ees with permeation barrier			
KP 28-63EC	Tee 63 mm, conductive	Weldable	63	10

Entry Seals

Article Number	Description	Remark	Ø (mm)
KP TM75/63SC2A-L	Entry seal and termination fitting long, two welds	With swiveling elbow test port fitting. For joining of primary pipe. Threaded, no bolts necessary. Use hole saw Ø 114 mm.	75/63
KPTM75/63SC2B-L	Entry seal and termination fitting long, two welds	With straight elbow test port fitting. For joining of primary pipe. Threaded, no bolts necessary. Use hole saw Ø 114 mm.	75/63
KPTM75/63SC04-L	Entry seal and termination fitting long, two welds	With plastic plug that seals the test port. For joining of primary pipe. Threaded, no bolts necessary Use hole saw Ø 114 mm.	75/63
KP TM75/63SC2A	Entry seal and termination fitting	With swiveling elbow test port fitting. Threaded, no bolts necessary. Use hole saw Ø 114 mm.	75/63
KP TM75/63SC2B	Entry seal and termination fitting	With straight test port fitting. Threaded, no bolts necessary. Use hole saw Ø 114 mm.	75/63
KPTM75/63SC04	Entry seal and termination fitting	With plastic plug that seals the test port. Threaded, no bolts necessary. Use hole saw Ø 114 mm.	75/63
KP T90025	Ball valve 1/4" for test port	For KP T model 04.	
KPTM75/63SCA20	Entry seal and termination fitting with pre-mounted KP 2-75/63SCA welding socket and oval flange transition fitting	With test port. For use with leak plate equipped dispensers. Use hole saw Ø 114 mm.	75/63
KPTM75/63SC03	Entry seal and termination fitting	No test port. For use with leak plate equipped dispensers. Use hole saw Ø 116 mm.	75/63
Entry seals			
KP TM75/54	Entry seal, pipe 75/63/54 mm	Threaded, no bolts necessary. Use hole saw Ø 114 mm.	75/63/54
Blind entry se	al		
KP TM75/54B	Blind entry seal, pipe 75/63/54 mm	Threaded, no bolts necessary. Use hole saw Ø 114 mm.	75/63/54

Transition Fittings

	ition fittings, conductive, plas		# ()	P
Article Number	Description	Remark 2" BSPT female / Rc 2"	Ø (mm)	
KP C17-63F	Transition fitting 63 mm, steel		63	
KP C17-63/54F	Transition fitting 63/54 mm, reduced, steel	1½" BSPT female / Rc 1½"	63/54	
KP C17-63FL	Transition fitting 50 cm stub, 63 mm, steel	2" BSPT female / Rc 2"	63	
KP C17-63/54FL	Transition fitting 50 cm stub, 63/54 mm, reduced, steel	1½" BSPT female / Rc 1½"	63/54	
Male transitio	on fittings, conductive, plastic	to steel		
KP C17-63M	Transition fitting 63 mm, steel	2" BSPT male / R 2"	63	
KP C17-63ML	Transition fitting 50 cm stub, 63 mm, steel	2" BSPT male / R 2"	63	
KP C17-63/54ML	Transition fitting 50 cm stub, 63/54 mm, reduced, steel	1½" BSPT male / R 1½"	63/54	
Female transi	ition flange fittings, with spac	cer, conductive, plastic to s	teel	
KP C16-63F	Transition fitting 63 mm, steel	2" BSPT female / Rc 2"	63	
KP C16-63/54F	Transition fitting 63/54 mm, reduced, steel	1½" BSPT female / Rc 1½" steel	63/54	
KP C16-63FL	Transition fitting long 50 cm stub 63 mm, steel	2" BSPT female / Rc 2"	63	
Male transitio	on flange fittings, with space	, conductive, plastic to ste	el	
KP C16-63M	Transition fitting 63 mm, steel	2" BSPT male / R 2"	63	
KP C16-63/54M	Transition fitting 63/54 mm, reduced, steel	1½" BSPT male / R 1½"	63/54	
KP C16-63ML	Transition fitting 50 cm stub, 63 mm, steel	2" BSPT male / R 2"	63	
Conductive st	tub flanges, DIN flanges and g	jaskets for pipe terminatio	n	
KP C20-63	Stub flange, DIN flange and gasket 63 mm, steel		63	
KP C20-63L	Stub flange, 50 cm stub, DIN flange and gasket 63 mm, steel		63	
KP W6-63	Separate threaded DIN flange 63 mm, steel	BSPT 2" female / Rc 2"	63	
Separate flange in stail	nless steel available upon request			
Compression	transition fittings, conductive	e, plastic to steel		
KP C14-63M	Transition fitting 63 mm, brass	2" BSPT male / R 2"	63	
KP C14-63MS	Transition fitting 63 mm, stainless steel	2" BSPT male / R 2" Extended delivery time may apply.	63	
KP C14-63/25M	Transition fitting 63/25 mm, reduced, brass	1" BSPT male / R 1"	63	
Flange fitting	JS			
KP F16-63MM	Flange fitting	2" BSPT male-male / R-R 2"		
KP F16-63MF	Flange fitting	2" BSPT male-female / R-Rc 2"		
KP F16-63FF	Flange fitting	2" BSPT female-female / Rc-Rc 2"		

Flexible Connectors and Valves

Conductive flexible connectors, union coupling



	Article Number	Description	Remark	Length (mm)	
	KP T50-4S	Flex hose 400 mm, stainless	BSPT 2" male x 2" female union R 1" x Rc 1" union	400	
	KP T50-6S	Flex hose 600 mm, stainless	BSPT 2" male x 2" female union R 2" x Rc 2" union	600	
	KP T50-8S	Flex hose 800 mm, stainless	BSPT 2" male x 2" female union R 2" x Rc 2" union	800	
	KP T50-12S	Flex hose 1200 mm, stainless	BSPT 2" male x 2" female union R 2" x Rc 2" union	1200	

Conductive flexible connectors, hexagon nipple type



Article Number	Description	Remark	Length (mm)
KP TN50-4S	Flex hose 400 mm, stainless	BSPT 2" male x male / R 2" x R 2"	400
KP TN50-6S	Flex hose 600 mm, stainless	BSPT 2" male x male / R 2" x R 2"	600

Valves



Article Number	Description	Remark	Pack Size
KP 14-050	Ball valve 2"	BSPT 2" female / Rc 2"	1
KP 15-050	Shut-off valve 2"	BSPT 2" female / Rc 2"	1
KP 15-050HL	Shut-off valve handle	To open and close shut-off valve from surface level.	1

AdBlue Fittings





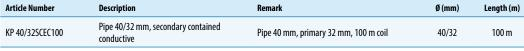
Article N	lumber	Description	Remark	Ø (mm)	Pack Size
KP C17-6	63FS	Transition fitting 63 mm, stainless steel	2" BSPT female / Rc 2"	63	1
KP C17-6	63MS	Transition fitting 63 mm, stainless steel	2" BSPT male / Rc 2"	63	1
KP C13-6	63FS-AB	Transition fitting 63 mm, stainless steel	2" BSPT female / Rc 2"	63	1
KP C14-6	63MS	Transition fitting 63 mm, stainless steel	2" BSPT male / R 2"	63	1
KP C20-6	63\$	Transition fitting 63 mm, stainless steel		63	1
Extended	d delivery time may	apply on stainless steel fittings.			

Pipe

KPS™ 40/32 mm 1-1/2" Secondary Containment Piping

Conductive petrol pipes with permeation barrier and secondary containment Article Number Remark





Approved according to EN 14125, German standard, EN 13463-1, UL 971, IP2 and ATEX 137 (directive 1999/92/EC).



Conductive connectors for pipe joints

Article Number	Description	Remark	Ø (mm)	Pack Size
KP CC-32	Conductor 32 mm, conductive		32	30

Connectors used to bridge joints thereby maintaining conductivity throughout the pipe system. Patented design.

Welding Sockets

Welding sockets for secondary containment

Welding socket 32 mm



	Article Number	Description	Remark	Ø (mm)	Pack Size
	KP 2-75/40SC	Integrated welding socket 40/32 pipe, 360° secondary contained		40/32	1
1	Welding sockets				



KP 2-32

Termination Fittings



Secondary contained termination fittings

Article Number	Description	Remark	Ø (mm)	Pack Size
KPT40/32SC	Termination fitting 40/32 mm	With swiveling elbow test port fitting	40/32	1
KP T40/32	Termination fitting 40/32 mm	No test port	40/32	1

Bends



Conductive secondary contained bends with permeation barrier

	Article Number	Description	Remark	Ø (mm)	Pack Size
	KP 3-40/32SCECL	Bend 90° 40/32 mm, secondary contained conductive		40/32	1
ı	KP 4-40/32SCECL	Bend 45° 40/32 mm, secondary contained conductive		40/32	1

Entry Seal



Article Number	Description	Remark	Ø (mm)	Pack Size
KP M63-40	Entry seal, pipe 40 mm		40	1

Transition Fittings

Female transition fittings, conductive, plastic to steel







KP C14-32M	Transition fitting 32 mm, brass	1¼" BSPT male / R 1¼"	32	2
KP C14-32MS	Transition fitting 32 mm, stainless steel	1¼" BSPT male / R 1¼"	32	1



•	9			
KP PRK-32M	PRK fitting 32 mm, steel	1¼" BSPT male / R 1¼"	32	1
KP PRK-32MR	PRK fitting 32/25 mm, reduced, steel	1¼" BSPT male / R 1¼"	32	1

Flexible Connectors and Valves

Conductive flexible connectors, union coupling

Ball valve 1"



Article Number	Description	Remark	Length (mm)
KP T25-10S	Flex hose 1000 mm, stainless	BSPT 1" male x 1" female union / R 1" x Rc 1" union	1000
KP T25-13S	Flex hose 1300 mm, stainless	BSPT 1" male x 1" female union / R 1" x Rc 1" union	1300



Conductive flexible connectors, hexagon nipple type

KP TN25-6S	Flex hose 600 mm, stainless	BSPT 1" male x male / R 1" x R 1"	600
KP TN25-13S	Flex hose 1300 mm, stainless	BSPT 1" male x male / R 1" x R 1"	1300

BSPT 1" female / Rc 1"

Pack Size



Valve			
Article Number	Description	Remark	

KP 14-025



AdBlue Fittings

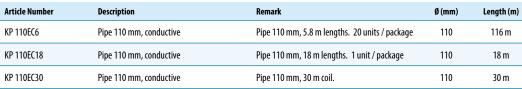


Article Number	Description	Remark	Ø (mm)	Pack Size
KP C17-32FS	Transition fitting 32 mm, stainless steel	1" BSPT female / Rc 1"	32	1
KP C14-32MS	Transition fitting 32 mm, stainless steel	1" BSPT male / R 1"	32	1
Extended delivery time may apply on stainless steel fittings.				

Pipe

KPS™ 110 mm 4" Primary Piping







Approved according to EN 14125, German standard, EN 13463-1, UL 971, IP2 and ATEX 137 (directive 1999/92/EC).

Conductive connectors for pipe joints

Article Number	Description	Remark	Ø (mm)	Pack Size
KP CC-110	Conductor 110 mm, conductive		110	24

Connectors used to bridge joints thereby maintaining conductivity throughout the pipe system. Patented design.

Welding Sockets



Article Number	Description	Remark	Ø (mm)	Pack Size
KP 2-110	Welding socket 110 mm		110	10
KP 2-110R	Welding socket 110 mm, no pipe stop	Slides over the pipe	110	1

Bends, Elbows and Tees

Conductive formed bends and elbows with permeation barrier



Article Number	Description	Remark	Ø (mm)	Pack Size	
KP 3-110FC	Bend 90° 110 mm, conductive		110	1	
KP 3-110FCL	Bend 90° 110 mm, conductive, long type	45 cm extra length	110	1	
KP 4-110FC	Bend 45° 110 mm, conductive		110	1	
Conductive weldable elbows					

Weldable

Weldable



KP 23-110C02

KP 24-110C02	Elbow 45° 110 mm, conductive

Elbow 90° 110 mm, conductive



Co	Conductive tee with permeation barrier					
KP	98-110FC03	Tee 110 mm, conductive	Equal tee	110	10	

Entry Seals



Article Number	Description	Remark	Ø (mm)	Pack Size
KP TM125/90	Entry seal, pipe 125/110/90 mm	Threaded, no bolts necessary. Use hole saw Ø 168 mm.	125/110/90	8
KP M160/90	Entry seal, pipe 160 to 90 mm	Use hole saw Ø 168 mm.	160/125/110/90	6
Blind entry seal				
KP TM125/90B	Blind entry seal, pipe 125/110/90 mm	Threaded, no bolts necessary.	125/110/90	10

110

110

Transition Fittings

remaie trans	ition fittings, conductive, plast	tic to steel	
Article Number	Description	Remark	Ø (mm)
KP C17-110F	Transition fitting 110 mm, steel	4" BSPT female / Rc 4"	110
KP C17-110FL	Transition fitting 50 cm stub, 110 mm, steel	4" BSPT female / Rc 4"	110
KP C17-110/90F	Transition fitting 110/90 mm, reduced, steel	3" BSPT female / Rc 3"	110/90
Male transiti	on fittings, conductive, plastic	to steel	
KP C17-110M	Transition fitting 110 mm, steel	4" BSPT male / R 4"	110
KP C17-110ML	Transition fitting 50 cm stub, 110 mm, steel	4" BSPT male / R 4"	110
KP C17-110/90M	Transition fitting 110/90 mm, reduced, steel	3" BSPT male / R 3"	110/90
Female trans	ition flange fittings, with spac	er, conductive, plastic to	steel
KP C16-110F	Transition fitting 110 mm, steel	4" BSPT female / Rc 4"	110
KP C16-110FL	Transition fitting 50 cm stub, 110 mm, steel	4" BSPT female / Rc 4"	110
KP C16-110/90F	Transition fitting 110/90 mm, reduced, steel	3" BSPT female / Rc 3"	110/90
Male transiti	on flange fittings, with spacer,	, conductive, plastic to ste	el
KP C16-110M	Transition fitting 110 mm, steel	4" BSPT male / R 4"	110
KP C16-110ML	Transition fitting 50 cm stub, 110 mm, steel	4" BSPT male / R 4"	110
KP C16-110/90M	Transition fitting 110/90 mm, reduced, steel	3" BSPT male / R 3"	110/90
Conductive s	tub flanges, DIN flanges and g	askets for pipe termination	on
KP C20-110	Stub flange, DIN flange and gasket 110 mm, steel		110
KP C20-110L	Stub flange, 50 cm stub, DIN flange and gasket 110 mm, steel		110
KP W6-110	Separate threaded DIN flange 110 mm, steel	BSPT 4" female / Rc 4"	110
Separate flange in stai	inless steel available upon request		
Compression	transition fittings, conductive	, plastic to steel	
KP C14-110M	Transition fitting, 110 mm, brass	4" BSPT male / R 4"	110
KP C14-110/90M	Transition fitting,110/90 mm, reduced, brass	3" BSPT male / R 3"	110
Flange fitting	js		
KP F16-110MM	Flange fitting	4" BSPT male-male / R-R 4"	
KP F16-110MF	Flange fitting	4" BSPT male-female / R-Rc 4"	
KP F16-110FF	Flange fitting	4" BSPT female-female / Rc-Rc 4"	

Pipe

KPS™ 90 mm 3" Primary Piping



Conductive petrol pipes with permeation barrier

Article Number	Description	Remark	Ø (mm)	Length (m)
KP 90EC6	Pipe 90 mm, conductive	Pipe 90 mm, 5.8 m lengths. 24 units / package	90	139 m
KP 90EC18	Pipe 90 mm, conductive	Pipe 90 mm, 18 m lengths. 1 unit / package	90	18 m
KP 90EC30	Pipe 90 mm, conductive	Pipe 90 mm, 30 m coil.	90	30 m

 $Approved\ according\ to\ EN\ 14125, German\ standard,\ EN\ 13463-1,\ UL\ 971,\ IP2\ and\ ATEX\ 137\ (directive\ 1999/92/EC).$



Conductive connectors for pipe joints

Article Number	Description	Remark	Ø (mm)	Pack Size
KP CC-90	Conductor 90 mm, conductive		90	30

 $Connectors \ used \ to \ bridge \ joints \ thereby \ maintaining \ conductivity \ throughout \ the \ pipe \ system. \ Patented \ design.$



Welding Sockets



Article Number	Description	Remark	Ø (mm)	Pack Size
KP 2-90	Welding socket 90 mm		90	18
KP 2-90R	Welding socket 90 mm, no pipe stop	Slides over the pipe	90	1

Bends, Elbows and Tees





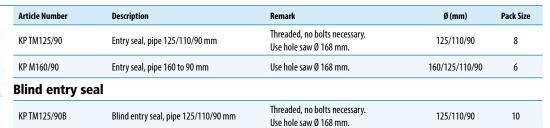
Article Number	Description	Remark	Ø (mm)	Pack Size	
KP 3-90FC	Bend 90° 90 mm, conductive		90	1	
KP 3-90FCL	Bend 90° 90 mm, conductive, long type	44 cm extra length	90	1	
KP 4-90FC	Bend 45° 90 mm, conductive		90	1	
Conductive weldable elbows					



KP 23-90C02	Elbow 90° 90 mm, conductive	Weldable	90	8
KP 24-90C02	Elbow 45° 90 mm, conductive	Weldable	90	10
Conductive t	ee with permeation barrie	r		
KP 8-90FC03	Tee 90 mm, conductive	Equal tee	90	10
Conductive r	educers			
KP 9-90/63EC	Reducer 90/63 mm, moulded, conducti	ve	90/63	24

Entry Seals







Transition Fittings



Article Number	Description	Remark	Ø (mm)	Pack Size
KP C17-90F	Transition fitting 90 mm, steel	3" BSPT female / Rc 3"	90	5
Male transition	fittings, conductive, plastic	to steel		

3" BSPT male / R 3"

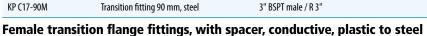


KP C17-90M

KP C14-90M

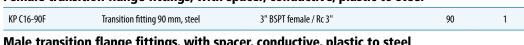
Congrato flango in stainless stool quailable upon request

Transition fitting 90 mm, brass



Conductive stub flanges, DIN flanges and gaskets for pipe termination







male transition hange freings, with spacer, conductive, plastic to steel					
	KP C16-90M	Transition fitting 90 mm, steel	3" BSPT female / Rc 3"	90	1



KP C20-90	Stub flange, DIN flange and gasket 90 mm, steel		90	2
KP W6-90	Senarate threaded DIN flange 90 mm steel	RSPT 3" female / Rc 3"	90	1



Compression transition fittings, conductive, plastic to steel
Separate narige in stanness steer available apon request

3" BSPT male / R 3"



Transition Fittings (continued)

Flange fittings



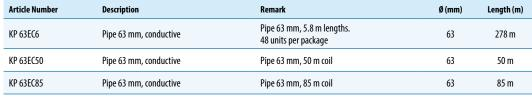
Article Number	Description	Remark	Ø (mm)	Pack Size
KP F16-90MM	Flange fitting	3" BSPT male-male / R-R 3"		1
KP F16-90MF	Flange fitting	3" BSPT male-female / R-Rc 3"		1
KP F16-90FF	Flange fitting	3" BSPT female-female / Rc-Rc 3"		1

Pipe

KPS™ 63 mm 2" Primary Piping

Conductive petrol pipes with permeation barrier





Approved according to EN 14125, German standard, EN 13463-1, UL 971, IP2 and ATEX 137 (directive 1999/92/EC).



Conductive connectors for pipe joints

Article Number	Description	Remark	Ø (mm)	Pack Size
KP CC-63	Conductor 63 mm, conductive		63	30

Connectors used to bridge joints thereby maintaining conductivity throughout the pipe system. Patented design.

Welding Sockets



Article Number	Description	Remark	Ø (mm)	Pack Size
KP 2-63	Welding socket 63 mm		63	45
KP 2-63R	Welding socket 63 mm, no pipe stop	Slides over the pipe	63	1

Bends, Elbows and Tees

Conductive formed bends and elbows with permeation barrier



	Article Number	Description	Remark	Ø (mm)	Pack Size
	KP 3-63FC	Bend 90° 63 mm, conductive		63	8
į.	KP 3-63FCL	Bend 90° 63 mm, conductive, long type	50 cm extra length	63	1
	KP 4-63FC	Bend 45° 63 mm, conductive		63	20

Weldable

63

10 12



Conductive weldable elbows

KP 23-63EC

Canalizativa 4	ee with permeation barrier	
KP 24-63EC	Elbow 45° 63 mm, conductive	Weldal

Elbow 90° 63 mm, conductive



Conductive t	EC Tee 63 mm, conductive Weldable 63			
KP 28-63EC	Tee 63 mm, conductive	Weldable	63	10

Entry Seals



Article Number	Description	Remark	Ø (mm)	Pack Size
KP TM75/54	Entry seal, pipe 75/63/54 mm	Threaded, no bolts necessary. Use hole saw Ø 114 mm.	75/63/54	8
KP M75/54	Entry seal, pipe 75 to 54 mm	Use hole saw Ø 92 mm.	75/63/54	15

Blind entry seal

Article Number



KP TM75/54B	Blind entry seal, pipe 75/63/54 mm	Threaded, no bolts necessary. Use hole saw Ø 114 mm.	75/63/54	10
		USE HOIE SAW W 114 HIIII.		

Transition Fittings

Female transition fittings, conductive, plastic to steel

Description





KP C17-63F	Transition fitting 63 mm, steel	2" BSPT female / Rc 2"	63	12
KP C17-63/54F	Transition fitting 63/54 mm, reduced, steel	1½" BSPT female / Rc 1½"	63/54	12
KP C17-63FL	Transition fitting 50 cm stub, 63 mm, steel	2" BSPT female / Rc 2"	63	10
KP C17-63/54FL	Transition fitting 50 cm stub, 63/54 mm, reduced, steel	1½" BSPT female / Rc 1½"	63/54	10



	Male transition	fittings, conductive, plastic	to steel			
	KP C17-63M	Transition fitting 63 mm, steel	2" BSPT male / R 2"	63	12	
2	KP C17-63ML	Transition fitting 50 cm stub, 63 mm, steel	2" BSPT male / R 2"	63	10	
	KP C17-63/54ML	Transition fitting 50 cm stub, 63/54 mm, reduced, steel	1½" BSPT male / R 1½"	63/54	10	
Female transition flange fittings, with spacer, conductive, plastic to steel						





i ciliale transitio	ni nange nittings, with spac	er, conductive, plastic to steel		
KP C16-63F	Transition fitting 63 mm, steel	2" BSPT female / Rc 2"	63	10
KP C16-63/54F	Transition fitting 63/54 mm, reduced, steel	1½" BSPT female / Rc 1½" steel	63/54	10
KP C16-63FL	Transition fitting long 50 cm stub 63 mm, steel	2" BSPT female / Rc 2"	63	1







Male transition flange fittings, with spacer, conductive, plastic to steel







Conductive	Conductive stub flanges, DIN flanges and gaskets for pipe termination							
KP C20-63	Stub flange, DIN flange and gasket 63 mm, steel		63	4				
KP C20-63L	Stub flange, 50 cm stub, DIN flange and gasket 63 mm, steel		63	1				
KP W6-63	Separate threaded DIN flange 63 mm, steel	BSPT 2" female / Rc 2"	63	1				
Sonarato flanco in c	tainless steel available upon request							



Compression t	transi	itio	n fit	ting	JS, C	onductive,	plasti	c to	steel
	_								

KP C14-63M	Transition fitting 63 mm, brass	2" BSPT male / R 2"	63	1
KP C14-63MS	Transition fitting 63 mm, stainless steel	2" BSPT male / R 2" Extended delivery time may apply.	63	1
KP C14-63/54M	Transition fitting 63/54 mm, reduced, brass	1½" BSPT male / R 1½"	63	1
KP C14-63/25M	Transition fitting 63/25 mm, reduced, brass	1" BSPT male / R 1"	63	1
Flange fittings				



rialiye iltiliys			
KP F16-63MM	Flange fitting	2" BSPT male-male / R-R 2"	1
KP F16-63MF	Flange fitting	2" BSPT male-female / R-Rc 2"	1
KP F16-63FF	Flange fitting	2" BSPT female-female / Rc-Rc 2"	1

Ø (mm)

Pack Size

10

Flexible Connectors and Valves

Conductive flexible connectors, union coupling



Article Number	Description	Remark		Length (mm)
KP T50-4S	Flex hose 400 mm, stainless	BSPT 2" male x 2" female union	R 2" x Rc 2" union	400
KP T50-6S	Flex hose 600 mm, stainless	BSPT 2" male x 2" female union	R 2" x Rc 2" union	600
KP T50-8S	Flex hose 800 mm, stainless	BSPT 2" male x 2" female union	R 2" x Rc 2" union	800
KP T50-12S	Flex hose 1200 mm, stainless	BSPT 2" male x 2" female union	R 2" x Rc 2" union	1200

Conductive flexible connectors, hexagon nipple type



Article Number	Description	Remark	Length (mm)
KPTN50-4S	Flex hose 400 mm, stainless	BSPT 2" male x male / R 2" x R 2"	400
KP TN50-6S	Flex hose 600 mm, stainless	BSPT 2" male x male / R 2" x R 2"	600

Valves



Article Number	Description	Remark	Pack Size
KP 14-050	Ball valve 2"	BSPT 2" female / Rc 2"	1
KP 15-050	Shut-off valve 2"	BSPT 2" female / Rc 2"	1
KP 15-050HL	Shut-off valve handle	To open and close shut-off valve from surface level.	1

AdBlue Fittings



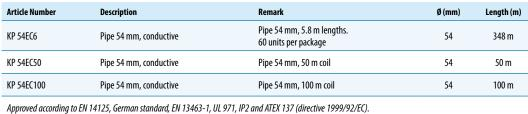
Article Number	Description	Remark	Ø (mm)	Pack Size
KP C13-63FS-AB	Transition fitting 63 mm, stainless steel	2" BSPT female / Rc 2"	63	1
KP C14-63MS	Transition fitting 63 mm, stainless steel	2" BSPT male / R 2"	63	1
Extended delivery time may apply on stainless steel fittings.				

Pipe

KPS™ 54 mm 1-1/2" Primary Piping

Conductive petrol pipes with permeation barrier





Conductive connectors for pipe joints



Article Number	Description	Remark	Ø (mm)	Pack Size
KP CC-54	Conductor 54 mm, conductive		54	50
Connectors used to bridge joints thereby maintaining conductivity throughout the pipe system. Patented design.				

Welding Sockets



Article Number	Description	Remark	Ø (mm)	Pack Size
KP 2-54	Welding socket 54 mm		54	40
KP 2-54R	Welding socket 54 mm, no pipe stop	Slides over the pipe	54	1

Bends, Elbows and Tees





	Article Number	Description	Remark	Ø (mm)	Pack Size		
•	KP 3-54FC	Bend 90° 54 mm, conductive		54	10		
	KP 3-54FCL	Bend 90° 54 mm, conductive, long type	48 cm extra length	54	1		
	KP 4-54FC	Bend 45° 54 mm, conductive		54	20		
	Conductive tee with permeation barrier						
	KP 8-54FC02	Tee 54 mm, conductive	Equal tee	54	18		

Entry Seals



	Article Number	Description	Remark	Ø (mm)	Pack Size
	KP TM75/54	Entry seal, pipe 75/63/54 mm	Threaded, no bolts necessary. Use hole saw Ø 114 mm.	75/63/54	8
	KP M75/54	Entry seal, pipe 75 to 54 mm	Use hole saw Ø 92 mm.	75/63/54	15
Blind entry seal					
	KP TM75/54B	Blind entry seal, pipe 75/63/54 mm	Threaded, no bolts necessary. Use hole saw Ø 114 mm.	75/63/54	10

Remark

1½" BSPT female / Rc 1½"

1½" BSPT male / R ½"

1½" BSPT female / Rc 1½"

Transition Fittings

Female transition	ı fittings,	conductive,	plastic	to	stee	ı
-------------------	-------------	-------------	---------	----	------	---

Transition fitting 54 mm, steel

Transition fitting 54 mm, steel

Transition fitting 54 mm, steel

Description





Article Number















b	ì		
	ı		
ď			
ř			



Male transition flange fittings, with spacer, conductive, plastic to steel							
KP C16-54M	Transition fitting 54 mm, steel	1½" BSPT male / R 1½"					
Conductive stub flanges, DIN flanges and gaskets for pipe termination							
KP C20-54	Stub flange, DIN flange and gasket 54 mm, steel						
KP W6-54	Separate threaded DIN flange 54 mm, steel	BSPT 1½" female / Rc 1½"					
Separate flange in st	ainless steel available upon request						
Compression	Compression transition fittings, conductive, plastic to steel						
KP C14-54M	Transition fitting 54 mm, brass	1½" BSPT male / R 1½"					

Female transition flange fittings, with spacer, conductive, plastic to steel



-	10		
A	ż	T	
-	œd	ŧ,	10

Flange fittings			
KP F16-54MM	Flange fitting	1½" BSPT male-male / R-R 1½"	1
KP F16-54MF	Flange fitting	1½" BSPT male-female / R-Rc 1½"	1
KP F16-54FF	Flange fitting	1½" BSPT female-female / Rc-Rc 1½"	1

Ø (mm)

54

54

Pack Size

15

15

10

10

4

1

Flexible Connectors and Valves

Conductive flexible connectors, union coupling



Article Number	Description	Remark	Length (mm)
KP T40-4S	Flex hose 400 mm, stainless	BSPT 1½" male x 1½" female union R 1½" x Rc 1½" union	400
KP T40-6S	Flex hose 600 mm, stainless	BSPT 1½" male x 1½" female union R 1½" x Rc 1½" union	600
KP T40-13S	Flex hose 1300 mm, stainless	BSPT 1½" male x 1½" female union R 1" x Rc 1" union	1300

Conductive flexible connectors, hexagon nipple type



,	KP TN40-3S	Flex hose 300 mm, stainless	BSPT 1½" male x male / R 1½" x R 1½"	300
	KP TN40-4S	Flex hose 400 mm, stainless	BSPT 1½" male x male / R 1½" x R 1½"	400
	KP TN40-6S	Flex hose 600 mm, stainless	BSPT 1½" male x male / R 1½" x R 1½"	600
	KP TN40-10S	Flex hose 1000 mm, stainless	BSPT 1½" male x male / R 1½" x R 1½"	1000
	KP TN40-13S	Flex hose 1300 mm, stainless	BSPT 1½" male x male / R 1½" x R 1½"	1300

Valves



Article Number	Description	Remark	Pack Size
KP 14-040	Ball valve 1½"	BSPT 1½" female / Rc 1½"	1

KPS™ 32 mm 1" Primary Piping

Pipe

Conductive petrol pipes with permeation barrier



Article Number	Description	Remark	Ø (mm)	Length (m)
KP 32EC50	Pipe 32 mm, conductive	Pipe 32 mm, 50 m coil	32	50 m
KP 32EC100	Pipe 32 mm, conductive	Pipe 32 mm, 100 m coil	32	100 m
KP 32EC200	Pipe 32 mm, conductive	Pipe 32 mm, 200 m coil	32	200 m

Approved according to EN 14125, German standard, EN 13463-1, UL 971, IP2 and ATEX 137 (directive 1999/92/EC).

Conductive connectors for pipe joints



Communications for priper joined				
Article Number	Description	Remark	Ø (mm)	Pack Size
KP CC-32	Conductor 32 mm, conductive		32	30

Connectors used to bridge joints thereby maintaining conductivity throughout the pipe system. Patented design.

Welding Sockets



Article Number	Description	Remark	Ø (mm)	Pack Size
KP 2-32	Welding Socket 32mm	Only for electrical conduit 75mm	32	1

Entry Seals



Article Number	Description	Remark	Ø (mm)	Pack Size
KPTM32/15	Entry seal, pipe 32/20/15 mm	Threaded, no bolts necessary. Use hole saw Ø 168 mm.	32/20/15	8
KP M50-32	Entry seal, pipe 32 mm		32	1

Transition Fittings















iransition compression PKK t	ittings, piastic to steei

KP PRK-32M	PRK fitting 32 mm, steel	1¼" BSPT male / R 1¼"	32	1
KP PRK-32MR	PRK fitting 32/25 mm, reduced, steel	1¼" BSPT male / R 1¼"	32	1

Flexible Connectors and Valves

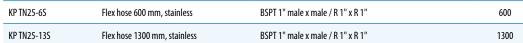




Article Number	Description	Remark	Length (mm)
KP T25-10S	Flex hose 1000 mm, stainless	BSPT 1" male x 1" female union / R 1" x Rc 1" union	1000
KP T25-13S	Flex hose 1300 mm, stainless	BSPT 1" male x 1" female union / R 1" x Rc 1" union	1300

Conductive flexible connectors, hexagon nipple type





Valve



Article Number	Description	Remark	Pack Size
KP 14-025	Ball valve 1"	BSPT 1" female / Rc 1"	1

AdBlue Fittings



Article Number	Description	Remark	Ø (mm)	Pack Size
KP C17-32FS	Transition fitting 32 mm, stainless steel	1" BSPT female / Rc 1"	32	1
KP C14-32MS	Transition fitting 32 mm, stainless steel	1" BSPT male / R 1"	32	1
Extended delivery time may apply on stainless steel fittings.				

KPS™ Conduits

Conduits

Conduits for electric cables, with permeation barrier



Article Number	Description	Remark	Ø (mm)	Length (m)
KP 75EL100	Electrical conduit 75 mm	Pipe 75 mm, 100 m coil with permeation barrier	75	100 m
KP 32EL200	Electrical conduit 32 mm	Pipe 32 mm, 200 m coil with permeation barrier	32	200 m

Welding Sockets



Article Number	Description	Remark	Ø (mm)	Pack Size
KP 2-75	Welding socket 75 mm	ONLY for electrical conduit 75 mm.	75	36
KP 2-32	Welding socket 32 mm		32	1

Elbows

Conduits for electric cables, with permeation barrier



Article Number	Description	Remark	Ø (mm)	Pack Size
KP 3-75	Elbow 90° 75 mm, moulded	For electrical conduits only	75	8
KP 3-32	Elbow 90° 32 mm, moulded	For electrical conduits only	32	20

KPS™ Tools and Equipment

KPS Welding Equipment

Welding equipment



Article Number	Description	Remark	Pack Size
KP 108B	Welding machine, 230V	Includes box and cables	1
KP 318	Welding kit	Including KP 108, 5 x KP 1001 and 6 x KP 409.	1
Welding fixtures			

To the

KP 1001	Welding fixture, double clamp	For 40–125 mm pipes	
KP 409	Welding fixture, single clamp	For 40–125 mm pipes	1

Spare welding cables

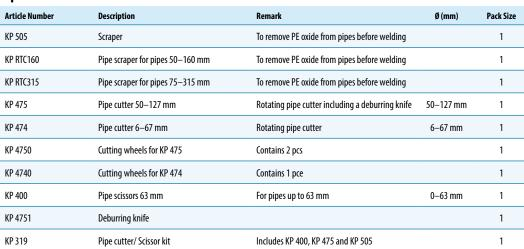


•	•			
Article Number	Description	Remark	Ø (mm)	Pack Size
KP 10802	Connection cable, for 2 mm pin, 800 mm	ORANGE for machine KP 108	2	1
KP 10803	Connection cable, for 4 mm pin, 800 mm	GREY for machine KP 108	4	1
KP 10804	Jumper cable, serial, for 2 mm pins, 600 mm	For welding in series	2	1

Pipe Installation Tools and Equipment

Pipe Installation Tools





To keep pipes in place during installation and for

separation of crossing pipes

100



KP SB-01

Sandbags

Pipe Installation Tools and Equipment / continued

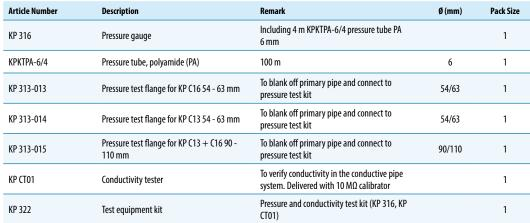


Article Number	Description	Remark	Pack Size
KP PEN	Pipe marking pen, silver		1
KP PASTE	Copper paste 100 ml		1
KP 490	Pipe support tripod	Complete "working table" to fixate pipe	1
KP UC-01	Uncoiling equipment for pipe coils	Fits on a pallet when not mounted	1
KP ID TIE	Cable tie marking strap	Tie around pipe for marking. Text: "KPS Conductive"	100
KP 300	Installation kit	Incl. KP 318, KP 319, KP 322, KP 901 and KP LP01 The complete KPS welding kit with welding machine, fixtures, pipe scissors, rotating cutter, scraper, pressure test kit, conductive tester and laser pointer	1
KP 900	Kit box	550 x 362 x 300 mm	1
KP 901	Kit box	765 x 362 x 300 mm	1
KP TMS-1	Entry seal tool, 75/63	Spanner for threaded entry seals	1
KP TMS-2	Entry seal tool, 125/110	Spanner for threaded entry seals	1
KP LP01	Laser pointer	For quick and correct positioning of entry seals	1



KPS Testing Equipment







Flexworks

Piping



Article Number	Description	Remark
GFP-2400R	Double Wall, 4" Reel	EN 14125 Approved
GFP-2300R	Double Wall, 3" Reel	EN 14125 Approved
GFP-2200R	Double Wall, 2" Reel	EN 14125 Approved
GFP-2150R	Double Wall, 1.5" Reel	EN 14125 Approved
AP40-100	Access pipe 4", 100 ft.	
AP40-250	Access pipe 4", 250 ft.	





	Article Number	Description	Remark
	DPC-2400	Double Wall, 4"	Swivel Pipe Coupling
	DPC-2300	Double Wall, 3"	Swivel Pipe Coupling
	DPC-2200B	Double Wall, 2" BSPT	Swivel Pipe Coupling
	DPC-2200	Double Wall, 2"	Swivel Pipe Coupling
	DPC-2150	Double Wall, 1.5"	Swivel Pipe Coupling

Entry Seals



Article Number	Description	Weight	Hole Saw
EBF-0200	2" Entry Boot Fitting for 2" DW Flexworks Pipe or 2" LCX	1.8 lbs. / 0.8 kg	3 3/4" / 9.52 cm
DEB-4020	4" to 2" Double Entry Boot Fitting for 4" Flexworks Access Pipe to 2" DW FlexWorks Pipe - (a) with Air Stream	3.2 lbs. / 1.45kg	4" / 10.79 cm

Tools











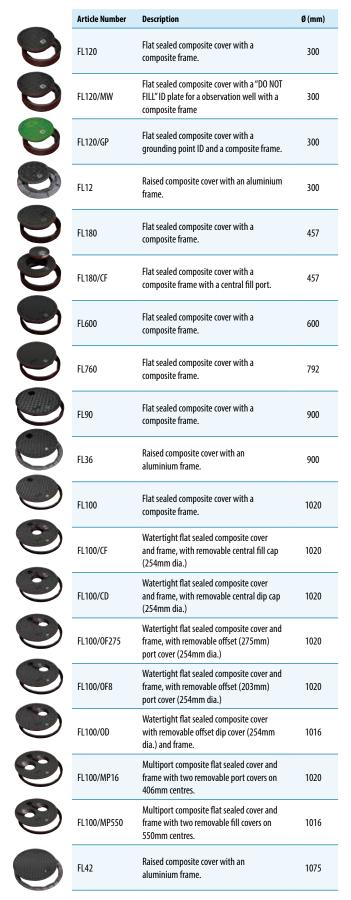
Article Number Description	
CME-0220	Coupling machine, 220 V
CMM-200	Manual Coupling Machine
CSK-0150S	1.5″ Double Wall Swivel Swage Kit
CSK-0200S 2" Double Wall Swivel Swage Kit	
CSK-0300S	3" Double Wall Swivel Swage Kit
CSK-0400S	4" Double Wall Swivel Swage Kit
PCT-1000	Pipe cutter
JCT-0150	1.5" Jacket cutter
JCT-0200	2" Jacket cutter
JCT-0300	3" Jacket cutter
JCT-0400	4" Jacket cutter



Covers & Containment

Fibrelite™ Covers

Round Covers



Square Covers

Square Covers				
	Article Number	Description	Ø (mm)	
	FL45	Raised composite cover with an aluminium frame.	450	
	FL450	Flat sealed composite cover with an aluminium frame.	475	
	FL60	Flat sealed composite cover with an aluminium frame.	600	
	FL1	Raised composite cover with an aluminium frame.	600	
	FL76	Flat sealed composite cover with an aluminium frame.	760	
	FL76/CD	Flat sealed composite cover with a sealed centre dip cap and aluminium frame.	760	
	FL10	Raised composite cover with an aluminium frame.	766	
	FL900	Flat sealed composite cover with an aluminium frame.	900	
	Rectangula	r Covers		
	FL3	Raised composite cover with an aluminium frame.	766 x 600	
	FL96	Flat sealed composite cover with an aluminium frame.	900 x 600	
	FL140	Flat sealed composite cover with aluminium frame.	1400 x 700	

Fibrelite™ Cover Accessories

A F

Lifting Handles

	Article Number	Description
	FL7	Lifting Handle
	FL7A	Lifting Handle (assisted). Aluminium
	FL7AENCL	910mm x 362mm x 100mm lockable cabinet to house two FL7A lifting handles.

Seal Replacement Kits



)	Article Number	Description
	FC-254/SRK	Dip Cover
	FL100/SRK	FL100 Round Cover
	FL120/SRK	FL120 Round Cover
	FL180/SRK	FL180 Round Cover

Fibrelite Cover Accessories / continued



Article Number	Description
FL600/SRK	FL600 Round Cover
FL760/SRK	FL760 Round Cover
FL90/SRK	FL90 Round Cover
FL450/SRK	FL450 Square/Rectangle Cover
FL60/SRK	FL60 Square/RectangleCover
FL76/SRK	FL76 Square/Rectangle Cover
FL96/SRK	FL96 Square/Rectangle Cover
FL900/SRK	FL900 Square/Rectangle Cover
FI 140/SRK	FI 140 Square/Rectangle Cover

Article Number	Description	Depth (mm)
FL180/SK300	FRP skirt to fit FL180 cover.	290
FL36/90/SK400	FRP skirt to fit FL36 and FL90 frame.	430
FL36/SK250	FRP skirt to fit FL36 cover.	258
FL36/SK300	FRP skirt to fit FL36 cover.	322
FL42/SK250	FRP skirt to fit FL42 cover.	257
FL600/SK300	FRP skirt to fit FL600 cover.	300
FL760/SK300	FRP skirt to fit FL760 cover.	300
FL90/SK250	FRP skirt to fit FL90 cover.	252
FL90/SK300	FRP skirt to fit FL90 cover.	300



Captive lock down system



FIB90/L	Captive lock down system for FL90, FL100, FL120, FL180, FL600 and FL760 cover and frame.
FIB76/L	Captive lock down system for FL76, FL60, FL140, FL450, FL900 & FL96 cover & frame.
FIR2/I	Cantive lock down system to fit all flat sealed covers

Skirts / Square



	FL1/SK300	FRP skirt to fit FL1 cover.	300
	FL10/76/SK300	Skirt to fit FL10 & FL76 frame.	277
	FL45/SK300	FRP skirt to fit FL45 cover.	300
	FL450/SK300	FRP skirt to fit FL450 cover.	300
	FL60/SK250	FRP skirt to fit FL60 cover.	280
	FL900/SK300	FRP skirt to fit FL900 cover.	300

Skirts / Round



	Article Number	Description	Depth (mm)
	FL100/SK300	GRP skirt to fit FL100 cover frame.	325
	FL12/SK300	Skirt to fit FL12 cover.	300
	FL120/SK300	FRP skirt to fit FL120 cover.	290

Skirts / Rectangle



FL140/SK300	FRP skirt to fit FL140 cover.	300
FL96/SK300	FRP skirt to fit FL96 cover.	300

Fibrelite™ Tank Sumps for GRP Tanks

Turbine Sumps

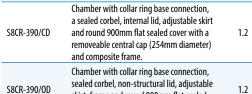
















Sump with collar ring, corbel, adjustable

cover and frame.

height skirt and round 1020mm flat sealed

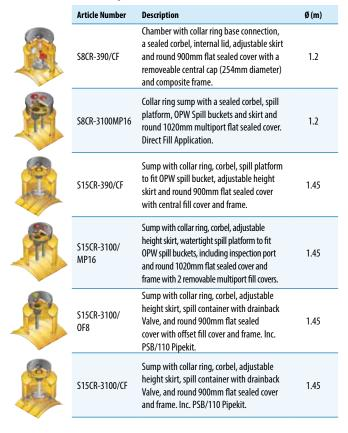
1.45



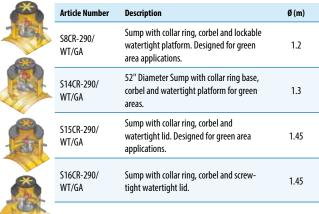
S15CR-3100

	Article Number	Description	Ø (m)
	S15CR-390/WT	Sump with collar ring, corbel, sealed watertight lid, adjustable height skirt and round 900mm flat sealed cover and frame.	1.45
	S15CR-390/CD	Sump with collar ring, corbel, internal lid, adjustable height skirt and round 900mm flat sealed cover with central manual dip cover and frame.	1.45
	S15CR-390/0D	Sump with collar ring, corbel, internal lid, adjustable height skirt and round 900mm flat sealed cover with offset manual dip cover and frame.	1.45
6	S16CR-3100	Sump with collar ring, corbel, adjustable height skirt and round 1020mm flat sealed cover and frame.	1.5
	S16CR-3100/WT	Sump with collar ring, corbel, sealed watertight lid, adjustable height skirt and round 1020mm flat sealed cover and frame.	1.5
	S16CR-3100/CD	Sump with collar ring base, corbel, skirt, non structural internal lid with moulded hole, round 1020mm flat sealed central dip cover.	1.5
	S16CR-3100/OD	Sump with collar ring base, corbel, skirt, non structural internal lid with moulded hole, round 1020mm flat sealed manual offset dip cover.	1.5

Fill Sumps



Green Area Sumps



Accessories

Article Number	Description
S8CR	Tank collar to fit S8CR collar ring chamber/sump.
S14CR	Tank collar to fit S14CR collar ring chamber/sump.
S15CR	Tank collar to fit S15CR and S16CR collar ring chamber/sumps.
S16CR	Tank collar to fit S15CR and S16CR collar ring chamber/sumps.
S8/EX300	300mm deep extension to fit S8, S8CR & S8SB sump systems.
S14/EX300	300mm deep extension to fit S14 sumps systems.
S15/EX300	300mm deep extension to fit S15 sumps systems.
S16/EX300	300mm deep extension to fit S16 sump systems.

Fibrelite™ Tank Sumps for Steel Tanks

Round/16 sided Sumps

	Article Number	Description	Ø (m)
	\$8-376	Chamber with corbel, adjustable skirt and square 760mm flat sealed cover. Round tank flange. Corbel/skirt sealkit. Offset Fill.	1.2
	S8-376/CD	Chamber with a corbel, adjustable skirt and square 760mm flat sealed cover with central manul dip cover and frame. Round tank flange. Corbel/skirt sealkit.	1.2
	\$8-390	Bolted base chamber, corbel, internal lid with a height adjustable skirt and round 900mm flat sealed cover. Sealkit with condensation bottle and fixing kit. Round tank flange. Remote Fill.	1.2
	S8-390/CD	Bolted base chamber with a corbel, adjustable skirt, non-structural internal lid with a central port and round 900mm flat sealed cover with central manual dip cover. Round tank flange.	1.2
	S8-3100/CD	Bolted base chamber with a corbel, adjustable skirt, and round 900mm flat sealed cover with central manual dip cover. Round tank flange.	1.2
	S14-390	Bolted base chamber, with a corbel, adjustable height skirt, 900mm dia. water tight flat sealed cover and frame.	1.4
-	S14-3100	Bolted base chamber, with a corbel, adjustable height skirt, 1020 mm dia. watertight flat sealed cover and frame.	1.4









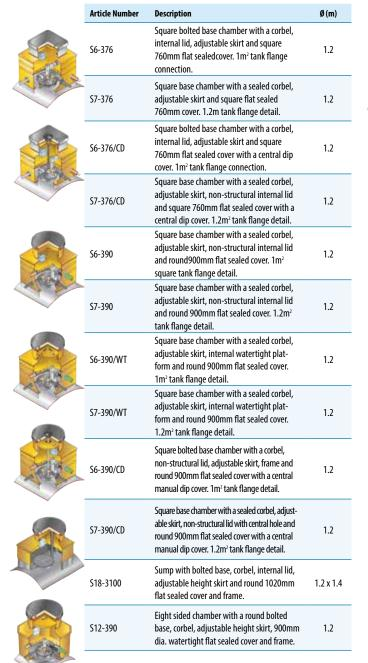




	Article Number	Description	Ø (m)
	S14-390/WT	Chamber, sealed corbel with a height adjustable skirt, watertight lid, 900mm flat sealed cover and frame. Exxon Mobil European Tank Chamber.	1.4
	S14-3100/WT	Chamber, sealed corbel with a height adjustable skirt, watertight lid, 1020mm flat sealed cover and frame.	1.4
	S14-390/CD	Chamber, sealed corbel with a height adjustable skirt, non-structural internal lid, hand cap and round 900mm flat sealed cover with a central manual dip cover.	1.4
W.	S14-3100/CD	Chamber, sealed corbel with a height adjustable skirt, non-structural internal lid and round 1020mm flat sealed cover with a central manual dip cover.	1.4
	\$16-3100	12 sided sump with reverse flange, corbel, adjustable height skirt, internal lid, and round 1020mm flat sealed cover and frame.	1.5
23	S16SQ-3100	12 sided sump with solid base and manway lid adaptor, corbel, adjustable height skirt, internal lid, and round 1020mm flat sealed cover and frame.	1.5
	S16-3100/CD	12 sided sump with reverse flange, corbel, adjustable height skirt, internal lid with dip tube hole, and round 1020mm flat sealed cover and frame with Central Dip Cover.	1.5
ATT.	S16SQ-3100/CD	12 sided sump with solid base and manway lid adaptor, corbel, adjustable height skirt, internal lid, and round 1020mm flat sealed	1.5

cover with central dip cover and frame.

Square/Octagonal Sumps



	Article Number	Description	Ø (m)
	S12SQ-390	Eight sided chamber with a square bolted base, corbel, adjustable height skirt, 900mm dia. watertight flat sealed cover and frame.	1.2
	S12SQ-390/WT	Eight sided chamber with a square bolted base, corbel, adjustable height skirt, watertight internal platform, 900mm dia. watertight flat sealed cover and frame.	1.2
	Green Area	Sumps	
*	S8-290/WT/GA	Corbel and screwtight watertight lid.	1.2
	S8-2100/GA	Bolted base chamber, corbel and internal lid with a watertight gasket and 2 fastening clips. 2 handles.	1.2
	S6-276/GA	Square bolted base chamber with a corbel, internal lid.	1.2
10	S7-276/GA	Square base chamber, corbel and lockable lid for green areas.	1.2

applications.



S12SQ-2100/GA

S16-2100/GA

	Article Number	Description	Depth (mm)
	S8/EX300	Extension to fit S8, S8CR & S8SB sump systems.	300
	S14/EX300	Extension to fit S14 sumps systems	300
	S15/EX300	Extension to fit S15 sumps systems	300
	S8/EX300 Extension to fit S8, S8CR & S8SB sump systems. S14/EX300 Extension to fit S14 sumps systems	300	
0	S6/EX300	Extension to fit S7 or S6 Chamber Systems	300
	S7/EX300	Extension to fit S7 or S6 Chamber Systems	300

Eight sided chamber with a square bolted

Sump with reverse flange, corbel and

lockable lid with hasps and staples.

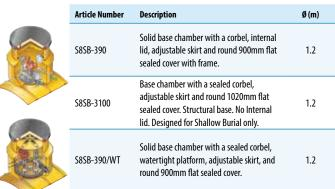
base, corbel and lockable lid. For green area

1.2

1.5

Fibrelite™ Tank Sumps to fit Manway Lids

Round/16 sided Sumps



	Article Number	Description	Ø (m)
	S8SB-390/CD	Solid base chamber with a corbel, adjustable skirt, non-structural internal lid and round 900mm flat sealed cover with central manual dip cover. Round Tank Flange.	1.2
	S14SB-390	Solid bolted base chamber, with a corbel, adjustable height skirt, 900mm dia. watertight flat sealed cover and frame.	1.4
Jak.	\$14SB-3100	Solid bolted base chamber, with a corbel, adjustable height skirt, 1020mm dia. watertight flat sealed cover and frame.	1.4

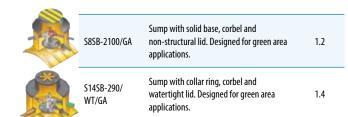
Fibrelite Tank Sumps for Steel Tanks / continued



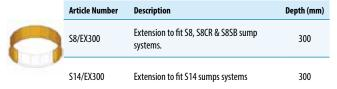
Article Number Description		Ø (m)
S14SB-390/CD	Chamber, corbel with a height adjustable skirt, non-structural internal lid, hand cap and round 900mm flat sealed cover with a central manual dip cover.	1.4
S14SB-3100/CD	Solid base chamber, sealed corbel with a height adjustable skirt, non-structural internal lid and round 1020mm flat sealed cover with a central manual dip cover.	1.4

Green Area Sumps





Accessories



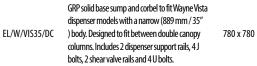
Fibrelite™ Dispenser Sumps

Dresser Wayne

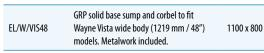


Article Number	Description	Dim. (mm)
EL/W/VIS35	GRP solid base sump and corbel to fit Wayne Vista narrow body (886 mm / 35") models.	862 x 862









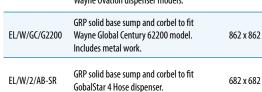


GRP solid base sump and corbel to fit Wayne Vista dispenser models with 1219 mm (48") wide body EL/W/VIS48/DC models. Designed to fit between double canopy 780 x 780 columns. Includes 2 dispenser support rails, 4 J bolts, 2 shear valve rails and 4U bolts.

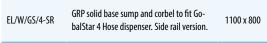


EL/W/VIS-390- 399	GRP solid base sump and corbel to fit Wayne Vista 390 and 399 models. Includes metal work.	1100 x 800
EL/W/OVA	GRP solid base sump and corbel to fit Wayne Ovation dispenser models.	1100 x 800











EL/W/GS/6-SR	balStar 6 Hose dispenser. Side rail version.	1100 x 800
EL/W/GS/8-SR	GRP solid base sump and corbel to fit Go- balStar 8 Hose dispenser. Side rail version.	1100 x 800

GRP solid base sump and corbel. Includes



No.		metal work.	
	EL/W/SATII	GRP solid base sump and corbel for Wayne SAT II Satellite Column.	780 x 780

Gilbarco Veeder-Root













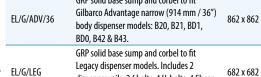


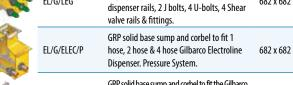






	Article Number	Description	Dim. (mm)
•	EL/G/E500	GRP solid base sump and corbel to fit Gilbarco dispenser model Encore 500.	1100 x 798
	EL/G/E500/NB	GRP solid base sump and corbel to fit Gillbarco dispenser model Encore 500 narrow base. Includes metalwork.	1000 x 711
	EL/G/ADV/48	GRP solid base sump and corbel to fit Gilbarco dispenser models: BO2, BO3, BO4, BO5, B84 & B85. Three, Two or Single Grade.	1100 x 800
		GRP solid base sump and corbel to fit	





Ta a	EL/G/EURO2/4	Euroline 2, 4 hose dispenser. Includes dispenser support frame, concrete ties and 2 shear valve rails. (Order MPK-10-S-2 separately).	1100 x 800
	EL/G/HORIZON	GRP solid base sump and corbel to fit Gilbarco Euroline 4 Hose dispenser model.	1100 x 800

	Includes metalwork.	
EL/G/SK700	GRP solid base sump and corbel to fit Gilbarco SK700 dispenser model. Includes metalwork.	1100 x 800
EL/GC/JT1200GB	Dispenser sump to fit Gilbarco/China Model: JT1200GB (2- product, 2-hose, 4-display pump, suction, Endeavor.	




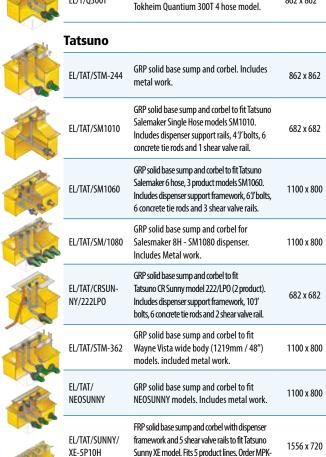
862 x 862

Tokheim		
EL/T/Q510-4/8	GRP solid base sump and corbel to fit Tokheim Quantium Q510 , 4-4, 4-8. Includes metal work.	1210 x 704
EL/T/QTADB	GRP solid base sump and corbel to fit Tokheim Quantium QT AdB dispenser. Includes metalwork.	1100 x 800 and 862 x 862
	EL/T/Q510-4/8	GRP solid base sump and corbel to fit Tokheim Quantium Q510 , 4-4, 4-8. Includes metal work. GRP solid base sump and corbel to fit EL/T/QTADB Tokheim Quantium QT AdB dispenser.

EL/W/GSH


Tokheim / continued





	Article Number	Description	Dim. (mm)
	EL/TAT/ GAA1222	GRP solid base sump and corbel to fit Tatsuno Neo Sunny dispenser model GAA 1222.	1100 x 800
	EL/TAT/ GAB3662	GRP solid base sump and corbel to fit Tatsuno Neo Sunny dispenser model GAB 3662.	1100 x 800

Gasboy, Bennet, Pumptronics & Censtar



Dispenser Sump Accessories

EL46-26/SVR	GRP solid base sump and corbel to fit Censtar CS42 series models. Metalwork included.	1100 x 800
MPK-10	Pressure system shear valve mounting kit (designed to fit OPW shear valves).	
MPK-10-S	Suction system riser pipe mounting plate kit.	
MPK/VENT	Suction system riser pipe mounting plate kit.	

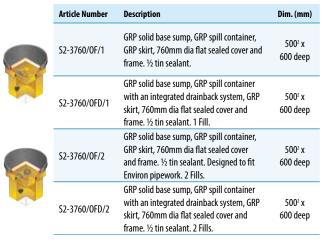
Fibrelite™ Remote Fill Sumps

EL/TAT/NSUN-

NY-2

Underground Fill Sumps

metal work.



10 shear valve rail mounting bracket separately.

GRP solid base sump and corbel to fit to fit

Tatsuno Neosunny GDA BC019644 model,

4 hose, 2 product dispenser. Includes

1100 x 800

	Article Number	Description	Dim. (mm)
	S2-3760/0F/11	GRP solid base sump, GRP spill container, GRP skirt, 760mm dia flat sealed cover and frame. ½ tin sealant. 1 Fill and 1 VR1B.	500² x 600 deep
	S2-3760/ OFD/11	GRP solid base sump, GRP spill container with an integrated drainback system, GRP skirt, 760mm dia flat sealed cover and frame. ½ tin sealant. 1 Fill and 1 VR1B.	500² x 600 deep
	S2-3760/0F/21	GRP chamber with a GRP spill container and 762mm diameter round flat sealed cover.	490 x 600
0	S2-3760/ OFD/21	GRP chamber with a GRP spill container with an intergrated drainback system and 762mm diameter round flat sealed cover.	490 x 600

Fibrelite" Remote Fill Sumps/continued

Article Number	Description	Dim. (mm)
S57-3180/0F/ K1/DW	Secondary contained remote fill sump. Solid base sump with a sealed secondary spill container. 450mm dia. flat sealed cover and frame. Includes PEC2/33 grounding sealkit and pre-fitted KPS 125/110 secondary contained pipework.	570 dia. x 635 deep
S2-3760/0F/ EU/K1	GRP chamber with a GRP spill container and 762mm diameter round flat sealed cover. 1 x Fill	490 x 600
S2-3760/0F/ EU/K2	GRP chamber with a GRP spill container and 762mm diameter round flat sealed cover. 2 x Fills	490 x 600
S2-3760/ OFD/K2	GRP solid base sump, GRP spill container with an integrated drainback system, GRP skirt, 760mm dia. flat sealed cover and frame. ½ tin sealant. Designed to fit KPS pipework. 2 Fills.	500² x 600 deep
S2-3760/0F/ EU/K11	GRP chamber with a GRP spill container and 762mm diameter round flat sealed cover. 1 x Fill & 1 VR	490 x 600
S2-3760/0F/ EU/K21	GRP chamber with a GRP spill container and 762mm diameter round flat sealed cover. 2 x Fills 1 x VR1B.	490 x 600
S2-3760/0F/E1	GRP solid base sump, GRP spill container, GRP skirt, 760mm dia. flat sealed cover and frame. ½ tin sealant. Designed to fit Environ pipework. 1 Fill.	500² x 600 deep
S2-3760/ OFD/E1	GRP solid base sump, GRP spill container with an integrated drainback system, GRP skirt, 760mm dia. flat sealed cover and frame. ½ tin sealant. Designed to fit Environ pipework.	500² x 600 deep

	Article Number	Description	Dim. (mm)
	S2-3760/0F/E2	GRP solid base sump, GRP spill container, GRP skirt, 760mm dia. flat sealed cover and frame. ½ tin sealant. Designed to fit Environ pipework. 2 Fills.	500² x 600 deep
- Page	S2-3760/ OFD/E2	GRP solid base sump, GRP spill container with an integrated drainback system, GRP skirt, 760mm dia. flat sealed cover and frame. ½ tin sealant. Designed to fit Environ pipework. 2 Fills.	500² x 600 deep
	S2-3760/0F/E11	GRP solid base sump, GRP spill container, GRP skirt, 760mm dia. flat sealed cover and frame. ½ tin sealant. Designed to fit Environ pipework. 1 Fill and 1 VR1B.	500² x 600 deep
	S2-3760/OFD/ E11	GRP solid base sump, GRP spill container with an integrated drainback system, GRP skirt, 760mm dia. flat sealed cover and frame. ½ tin sealant. Designed to fit Environ pipework. 1 Fill and 1 VR1B.	500² x 600 deep
	Above Gro	und Fill Sumps	
A. Carrie	S22-2/AGF/U	GRP deep aboveground fill sump with hinged double door to fit up to 7 fill and 1 VR1B.	2240 x 687 x 1257 deep
	Overfill Pro	evention Valve Sumps	
	S60-2600	Overfill Prevention Valve Sump. Solid base sump with an adjustable skirt, 600mm dia. watertight flat sealed cover and frame. Order pipe entry kits separately.	600 dia. x 600 deep
	S60SH-2600	Overfill Prevention Valve Sump. Solid base sump with an adjustable skirt, 600mm dia. watertight flat sealed cover and frame. Order pipe entry kits separately.	600 dia. x 400 deep

Fibrelite™ Underground Enclosures

Square Sumps

Article Number	Description	Dim. (mm)
S1-1450	Solid base chamber with a square 450mm flat sealed cover.	450² x 600 deep
S1-3450/SKIRT	Electrical Drawpit. GRP base chamber with a 210mm deep skirt and square 450mm flat sealed cover.	450² x 600 deep
S2-160	Solid base chamber with a square 600mm flat sealed cover.	600² x 600 deep
S2-360/SKIRT	Electrical Drawpit - GRP chamber with a 110mm deep GRP skirt and 600mm square flat sealed cover.	600² x 1100 deep
S3-376	Electrical Drawpit. Solid base chamber with a square 760mm flat sealed cover.	760² x 600 deep
S3-376/SKIRT	Electrical Drawpit. GRP chamber with a 100mm deep skirt and square 760mm flat sealed cover.	760² x 600 deep



	Article Number	Description	Dim. (mm)
	S4-376	Solid base chamber with a square 760mm flat sealed cover.	760² x 760 deep
k. k.	S4-376/SKIRT	Electrical Drawpit. GRP chamber with a 210mm deep skirt and square 760mm flat sealed cover.	760² x 760 deep
	\$80-2760	Solid base sump with a corbel and 760mm dia. flat sealed cover and frame	862² x 675 deep

Octagonal Sumps





flat sealed cover and frame.



Fibrelite" Underground Enclosures / continued

Rectangular Sumps



Article Number	Description	Dim. (mm)
S9-3140	Solid base chamber, corbel, adjustable skirt, internal lid and flat sealed cover with frame.	1473 x 991

Vent Transition Sumps



511-2/VENT	Vent pipe transition sump. Below ground solid base sump, with 450mm high above ground sealed top with lockable hinged door. Includes pipework support rail and fixings. Order pipe entry boots PSB/75, PSB/63/VT & vent riser mounting brackets MPK-VENT separately.	1100 x 800 x 525



Vent pipe transition sump. Below ground solid base sump, with 450mm high above ground sealed top with lockable hinged door. Includes pipework support rail and fixings. Order pipe entry boots PSB/63, PSB/90 PSB/63/VT, PSB/90/VT & vent riser mounting brackets MPK-VENT separately.

1500 x 850 x 47

Monitoring Well, Grounding Point & Tank Riser Sumps



ATG Ground Box. 300mm dia. solid base sump with a 300mm dia. grey flat sealed cover and frame. One PSB/110 110mm dia. pipe sealkit. One PEC/32 32mm dia. conduit sealkit.



S0-1120/MD

Manual Dip Ground Box. 300mm dia. solid base sump with a 300mm dia. grey flat sealed cover and frame. One PSB/110 110mm dia. pipe sealkit.



2	Article Number	vescription
	S0-1120/MW	Monitoring Well System. 300mm dia. solid base sump with a 300mm dia. grey flat sealed monitoring well cover with a black ID warning and frame.
	S49-1180	Double Tank Riser Ground Box. 485mm dia. x 450mm deep solid base sump with a 457mm dia. flat sealed grey cover and frame. Designed to contain two tank risers & two conduits. Entry kits to be ordered separately.

Spill Containers



	Spili Conta	iners
)	1BSPT-2100	Spill Container Thread-on, BSPT, 18.9 litres
	1BSPT-2400	Spill Container Thread-on, BSPT, 30 litres
	1C-3101D	The EDGE 1™ SW Spill Container, 19 litres (5 gal) capacity, with Cast Iron Cover and Drain Valve.
	1C-3112D	The EDGE™ DW Spill Container, 19 litres (5 gal) capacity, with Cast Iron Cover,Float Gauge and Drain Valve.
	1-2100C-DEVR	Product Fill Spill Container, 19 litres (5 gal) capacity, with aluminium cover.
	1-2400	Spill Container Thread-on, NPT, 30 litres

Fibrelite™ Entry Seals

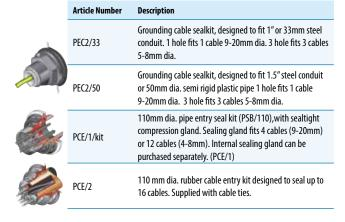
Pipe Entry Seals





Fibrelite Entry Seals / continued

Conduit and Cable Entry Seals



Article Number	Description
PCE/1	110mm Sealing gland fits 4 cables (9-20mm) or 12 cables (4-8mm).
PEC/25	25mm diameter electrical entry pipe kit.
PEC/27	27mm diameter electrical entry pipe kit.
PEC/32	32mm diameter electrical entry pipe kit.
PEC/33	33mm diameter electrical entry pipe kit.
PEC/50	Electrical entry sealkit designed to fit 38mm (1 1/2") steel conduit or 50mm dia. semi-rigid pipe.

Fibrelite™ Accessories

Fiberglass Tank Collars

Article Number	Description
S8CR	Tank collar to fit S8CR collar ring chamber/sump.
S14CR	Tank collar to fit S14CR collar ring chamber/sump.
S15CR	Tank collar to fit S15CR and S16CR collar ring chamber/ sumps.
S16CR	Tank collar to fit S15CR and S16CR collar ring chamber/ sumps.


Chamber Extensions

S8/EX300	300mm deep extension to fit S8, S8CR & S8SB sump systems.
S14/EX300	300mm deep extension to fit \$14 sump systems.
S15/EX300	300mm deep extension to fit \$15 sump systems.
S16/EX300	300mm deep extension to fit S16 sump systems.

Draining and Sealing

9	Dialilling al	iu sealing
	Article Number	Description
J	SC/DRAIN	Drainback hose and fittings.
	1DK-2100EVR	Drain valve kit.
	S/CS/SEALKIT	Corbel to skirt sealkit including ½ tin self-levelling sealant, water bottle, cage, drain and fixing kit.
	40FC/SEALANT	Polyurethene sealant 310ml (10.5oz) tube. Available in black and yellow.







AVANCE™ Conventional and Vapor Recovery Nozzles



PRODUCT CONFIGURATION CODE

			Α	В	С	D	-	F	G				V		D.4	N
	DDODUCTUME	AVANCE		В	L	U	E		G	Н	ı	J	K	L	M	IN
A		AVANCE	Α	_												
В	STYLE	Conventional		C												
_		Vapor Recovery		V												
С	PRODUCT TYPE	Nozzle			N											
D	SPOUT CONFIGURATION	15/16" LEADED/DIESEL <e15 b5<="" td=""><td></td><td></td><td></td><td>D</td><td></td><td></td><td></td><td></td><td></td><td></td><td></td><td></td><td></td><td></td></e15>				D										
		13/16" UNLEADED <e15< td=""><td></td><td></td><td></td><td>P</td><td></td><td></td><td></td><td></td><td></td><td></td><td></td><td></td><td></td><td></td></e15<>				P										
		13/16" VAPOR RECOVERY <e15< td=""><td></td><td></td><td></td><td>٧</td><td></td><td></td><td></td><td></td><td></td><td></td><td></td><td></td><td></td><td></td></e15<>				٧										
Ε	COLD WEATHER RATING	Standard					N									
		Extreme cold weather rating					Х									
F	AVANCE SafetyCap (ASC)	With AVANCE SafetyCap (ASC)						В								
		Without AVANCE SafetyCap (ASC)						Α								
G	LEVER GUARD STYLE	# 3 guard style							3							
		# 4 guard style							4							
		# 8 guard style							8							
		New Tatsuno boot style							Т							
		US guard style							Z							
Н	MAGNET CONFIGURATION	With magnet								М						
		Without magnet								Х						
ī	HOLD OPEN OPTION	Yes									1					
		None									K					
J	TOP COVER STYLE	OPW Standard style										Α				
Κ		Green											1			
		Red											3			
		Black											4			
		Blue											5			
		White											6			
		Yellow											9			
1	TOP SCUFF GUARD COLOR	Green												1		
-	TOT SCOTT GOVING COLON	Red												3		
		Black												4		
		Blue												5		
		White												6		
		Yellow												9		
	BOTTOM SCUFF GUARD COLOR	Black												9		
															4	_
N	Message Center Cover COLOR	Green														1
		Red														3
		Black														4
		Blue														5
		White														6
		Yellow														9
		Transparent														0

Example: AVN-VNB-3X1-A144-0

AVANCE™ High-flow Nozzles



PRODUCT CONFIGURATION CODE

			Α	В	C	D	E	F	G	Н	ı	J	K	L	М	N	0
Α	PRODUCT LINE	AVANCE	Α														
В	STYLE	Conventional High-Flow		Н													
C	PRODUCT TYPE	Nozzle			N												
D	SPOUT CONFIGURATION	31mm OD standard spout, aluminum				Α											
Е	COLD WEATHER RATING	Standard					N										
		Extreme cold weather rating					Х										
F	AVANCE SAFETYCAP (ASC)	With AVANCE SafetyCap (ASC)						Α									
		Without AVANCE SafetyCap (ASC)						В									
G	LEVER GUARD STYLE	# 3 guard style							3								
		# 4 guard style							4								
		# 4 guard style with pin							Α								
		# 4 guard style with block insert							В								
		# 8 guard style							8								
		New Tatsuno boot style							Т								
		US guard style							Z								
Н	MAGNET CONFIGURATION	With magnet								М							
		Without magnet								Х							
I	HOLD OPEN OPTION	Yes									1						
		None									K						
J	TOP COVER STYLE	OPW Standard style										Α					
K	TOP COVER COLOR	Green											1				
		Black											4				
		Yellow											9				
L	SCUFF GUARD COLOR	Green												1			
		Black												4			
		Yellow												9			
М	HANDWARMER COLOR	Black													4		
N	MESSAGE CENTER COVER COLOR	Green														1	
		Black														4	
		Yellow														9	
		Transparent														0	
0	AVANCE HF SWIVEL	1" BSPP (female), standard temp. rating															1
		1" BSPP (male), standard temp. rating															2
		1" NPT (female), standard temp. rating															3

Example: AHN-AXA-3MK-A444-0-1

AVANCE™ Conventional and High-flow Swivels



PRODUCT CONFIGURATION CODE

			Α	В	С	D	E	F	G	Н	I
Α	PRODUCT LINE	AVANCE	Α								
В	STYLE	Conventional		C							
		Conventional High-Flow		Н							
С	PRODUCT TYPE	Single-plane swivel			S						
D	THREAD TYPE - HOSE SIDE	Female				F					
		Male				М					
Ε	THREAD SIZE - HOSE SIDE	M34					Α				
		3/4" NPT					В				
		1" NPT					C				
		3/4" BSPP					D				
		1" BSPP					E				
		3/4" BSPT					F				
		1" BSPT					G				
F	THREAD TYPE - NOZZLE SIDE	Male						М			
G	THREAD SIZE - NOZZLE SIDE	M34							Α		
		3/4" NPT							В		
		1" NPT							C		
		3/4" BSPP							D		
		1" BSPP							E		
		3/4" BSPT							F		
		1" BSPT							G		
		1-7/16_19 UNEF							Н		
		M42							ı		
Н	FUELTYPE	Leaded / Unleaded / Diesel								Α	
		E85								В	
		Bio-Diesel (>B20)								C	
I	COLD WEATHER RATING	Standard									N
		Extreme cold weather rating									Х

Example: ACS-FDMD-BN

AVANCE™ Conventional and Vapor Recovery Hoses

			PRO	DUCT	CON	IFIGU	RATIO	ои сс	DE								
			Α	В	C	D	E	F	G	Н	1	J	K	L	М	N	0
Α	PRODUCT LINE	AVANCE	Α														
В	STYLE	Conventional		С													
		Vapor Recovery		V													
С	PRODUCT TYPE	Hose			Н												
D	HOSE ID	16mm				Α											
		19mm				В											
		25mm				D											
		22/8mm (VR)				Е											
Е	HOSE LENGTH	Length in centimeter															
F	INLET COUPLINGS - THREAD TYPE	Male						М									
		Female						F									
G	INLET COUPLINGS - THREAD SIZE	3/4" NPT							В								
		1" NPT							c								
		3/4" BSPP							D								
		1" BSPP							Е								
		M34 / VR with Swivel							Н								
		M34 / VR without Swivel							ı								
Н	INLET COUPLINGS - MATERIAL	Chrome-plated brass								Α							
•	MEET COOT EINGS MATERIALE	Brass								C							
		Stainless Steel								D							
Т	OUTLET COUPLINGS - THREAD TYPE	Male									М						
•	OUTET COOLEINGS - THREAD THE	Female									F						
J	OUTLET COUPLINGS - THREAD SIZE	3/4" NPT									•	В					
,	OUTLET COOL FINGS - THINEAD SIZE	1" NPT										C					
		3/4" BSPP										D					
		1" BSPP										E					
		M34 / VR with Swivel										Н					
		M34 / VR without Swivel										- "					
V	OUTLET COUPLINGS - MATERIAL	Chrome-plated brass											Α				
K	OUTLET COUPLINGS - MATERIAL	Brass											c				
													D				
_	HOCE INLET. ANTI-VINIV CLEEVES	Stainless Steel											U	0			
L	HOSE INLET - ANTI-KINK SLEEVES	None												4			
	HOSE IN ET COLOR IDENTIFICATION CLEENES	Black												4	_		
IVI	HOSE INLET - COLOR-IDENTIFICATION SLEEVES	None													0		
		Green													1		
		Red													3		
		Black													4		
		Blue													5		
		White													6		
		Yellow													9		
	HOSE OUTLET - ANTI-KINK SLEEVES	None														0	
		Black														4	
	HOSE OUTLET - COLOR-IDENTIFICATION SLEEVES	None															0
		Green															1
		Red															3
		Black															4
		Blue															5
		White															6
		Yellow															9

Example: AVH-E250-MDA-MDA-4040

OPW Conventional Nozzles

Standard Petrol Nozzles, Unleaded Spout



Article Number	Description
11ALPI-910L	3/4" BSP, Green, 2P SP
11ALPI-930L	3/4" BSP, Red, 2P SP
11ALPI-940L	3/4" BSP, Black, 2P SP
11ALPI-940W	3/4" BSPP
11ALPI-950L	3/4" BSP, Blue, 2P SP
11ALPI-980L	3/4" BSP, Orange, 2P SP
11ALPI-990L	3/4" BSP, Yellow, 2P SP
11AP-0100	3/4" NPT, Green
11AP-0300	3/4" NPT, Red
11AP-0400	3/4" NPT, Black
11AP-0500	3/4" NPT, Blue
11AP-0750	3/4" NPT, Gold

Standard Nozzles, Diesel/Leaded Spout



11ALD-1001	3/4" BSP C&S
11ALD-1041	3/4" BSP C&S
11ALI-910L	3/4" BSP, Green, 2P SP
11ALI-930L	3/4" BSP, Red, 2P SP
11ALI-940L	3/4" BSP, Black, 2P SP
11ALI-980L	3/4" BSP, Orange, 2P SP
11ALI-990L	3/4" BSP, Yellow, 2P SP

Standard Nozzle Spout Kits



 5BI-2110
 Spout Kit

 5BPI-2117
 Spout Kit

Pre-pay Petrol Nozzles, Unleaded Spout



11BLP-0100	3/4" BSP, Green
11BLP-0300	3/4" BSP, Red
11BLP-0400	3/4" BSP, Black
11BP-0100	3/4" NPT, Green
11BP-0300	3/4" NPT, Red
11BP-0750	3/4" NPT, Gold

Pre-pay Nozzles, Diesel/Leaded Spout



11BL-0100	3/4" BSP, Green
11BL-0415L	3/4" BSP, Black
11BL-0900	3/4" BSP, Yellow
11B-0100	3/4" NPT, Green
11B-0400	3/4" NPT, Black

Pre-pay Nozzle Spout Kits



		·
	5BBI-2135	Spout Kit
in a	5BBPI-2137	Spout Kit

OPW Conventional Nozzles / continued

Splash Guards



Article Number	Description
8B-0500	FILLGARD, 3/4", Blue
8BL-0400	FILLGARD, 3/4", Black
8G-0100	FILLGARD, 3/4", Green
8R-0300	FILLGARD, 3/4", Red



High-flow Diesel Nozzles

7HL-034L	High Capacity Nozzle, 1" BSP, Black
7HL-034W	High Capacity Nozzle, 1" BSP Wing, Black
7HL-0900	High Capacity Nozzle, 1" BSP, Yellow
7H-0400	Diesel, 1" NPT, Black



High-flow Diesel Prepay Nozzles

7HBL-034L	1" BSP, Diesel Nozzle, Black
7HB-0400	1" NPT, Diesel Nozzle, Black



High-flow Nozzle Spout Kits

5BH-0115	Spout Kit, 7H, With Ring
5BH-5115	Spout Kit, 7H, Without Ring

OPW Conventional Swivels, Breakaways & Accessories

Description

Swivels Article Number





45L-506L	Hose End Swivel, 3/4"M x 3/4"F BSP
45L-507L	Hose End Swivel, 1"M x 1"F BSP
241TPS-241L	Two Plane Hose Swivel, 3/4" BSP
241TPS-100L	Two Plane Hose Swivel, 1"NPT

Breakaways



66REC-100L	3/4" BSPP, Reconnectable Breakaway Valve
66VL-075L	3/4" BSP, Breakaway Valve
66VL-300L	1" BSP 300 lbs, Breakaway Valve
66SP-5150	1 ½" NPT, Breakaway
66SP-6200	2"NPT, Breakaway

Whip-hoses



Article Number	Description	
66H-0075	3/4" NPT, whip-hose, 9 inches	
66H-0075M	3/4" NPT, straightening hose, 203mm	
66H-0080	3/4"NPT, straightening hose, 305mm	
66H-100	3/4"NPT, whip-hose, 1 meter	
66H-1300	1" NPT, whip-hose, 12 inches	
66H-1400	1" NPT, straightening hose, 305mm	

OPW Conventional Swivels, Breakaways & Accessories / continued

OPW Vapor Recovery Nozzles




Article Number	Description	
12VW-0100	New Premium Vacuum-Assist Nozzle, Green	
12VW-0100FCE	Vacuum-Assist Nozzle H Holes/ Green	
12VW-01573	12VW Nozzle, 3 Pos Rack, Vapor Valve, Green H.I.	
12VW-0300 New Premium Vacuum-Assist Nozzle, Red		
12VW-0400FCE Vacuum-Assist Nozzle H Holes/ Black		
12VW-0750	New Premium Vacuum-Assist Nozzle, Gold	



OPW Vapor Recovery Swivels & Breakaways

66ISB-5100	Vacuum-Assist Swivel & Reconnectable Breakaway Combo	
MFVA	Vacuum-Assist Swivel	
66CAS-0300	Vacuum-Assist Reconnectable Breakaway	





VAPOR RECOVERY SYSTEMS

Vaporsaver



Article Number	Description	Configuration	Power	Typical Application
00-50001	VAPORSAVER™ 1	CARB/UL	60 Hz	USA, Mexico
00-50002	VAPORSAVER™ 1	CARB/UL	50 Hz	Asia, India, Southern Cone
00-50003	VAPORSAVER™ 1	ATEX/TUV	60 Hz	Europe
00-50004	VAPORSAVER™ 1	ATEX/TUV	50 Hz	Europe

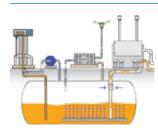
Central Vacuum Systems for Stage II Vapor Recovery



Basic System

Article Number	Description	
00-40015	CVS2 System	
Hanging har	dware	
14-33056 A/L Regulator (Conventional to M34Threads)		
14-33057 A/L Regulator (M34 to M34Threads)		
Options		
14-49505 Tank Pressure Switch Kit, PST-XP		
11-10167	Compact Drain Check Valve	

Total Vapor Solution



Description
Total Vapor Solution (For 2 Underground Storage Tanks)
Total Vapor Solution (For 3 Underground Storage Tanks)
Total Vapor Solution (For 4 Underground Storage Tanks)
Total Vapor Solution (For 5 Underground Storage Tanks)
Total Vapor Solution (For 6 Underground Storage Tanks)
Vapor Management Panel
Accumulus Valve
Softfill Valve



CNG EQUIPMENT

CNG Dispensing Equipment

Nozzles



Article Number	Inlet Thread Size	Service Pressure	Weight
CT1000SS	SAE - 6, 9/16" - 18 UNF	3000 psi (200 bar)	3.61 lbs (1.63 kg)
CT1000P36S	SAE - 6, 9/16" - 18 UNF	3600 psi (250 bar)	3.65 lbs (1.65 kg)
CT5000S	SAE - 10, 7/8" - 14 UNF	3600 psi (250 bar)	8.77 lbs (3.98 kg)
CC300P30S	SAE - 8, 3/4" - 16 UNF	P 30 - 3600 psi (250 bar)	1.31 lbs (0.59 kg)
CC600S	SAE - 6, 9/16" - 18 UNF	P 30 - 3000 psi (200 bar)	1.34 lbs (0.61 kg)
CC6000	SAE - 6, 9/16" - 18 UNF	P 36 - 3600 psi (250 bar)	2.94 lbs (1.33 kg)

In-line Breakaways and Hoses



	Article Number	Inlet Thread Size	Outlet Thread Size	Service Pressure
,	ILB-1	SAE - 6,9/16" - 18 UNF (female)	SAE - 6,9/16" - 18 UNF (female)	5076 psi (350 bar)
	ILB-5	SAE - 10,7/8" - 14 UNF (female)	SAE - 10,7/8" - 14 UNF (female)	4532 psi (312.5 bar)
	NGVLB	SAE - 6,9/16" - 18 UNF	SAE - 6,9/16" - 18UNF	3600 psi (250 bar)

Accessories















	Article Number	Type / Size	Service Pressure	Weight
,	CL40	9/16" (1.43 cm) - 18 SAE-6 Female Port	3600 psi (248 bar)	.91 lb. (.413 bar)
D	CL50	7/8" 14 SAE-10 Female Port	3600 psi (248 bar)	.91 lb. (.413 bar)
Ó	LD30	NGV1 Receptacle w/ Bulkhead, P30	3000 psi (200 bar)	.44 lb. (.2 kg)
,	LD36	NGV1 Receptacle w/ Bulkhead, P36	3600 psi (250 bar)	.44 lb. (.2 kg)
	LB30	NGV1 Receptacle w/ 3/4" flats, P30	3000 psi (200 bar)	.31 lb. (.14 kg)
ש	LB36	NGV1 Receptacle w/ 3/4" flats, P36	3600 psi (250 bar)	.31 lb. (.14 kg)
	LDCNGHOSE-11	Standard NGV-1 Dual CNG Hose, 11'	5000 psi (345 bar)	
>	HDCNGHOSE-11	Heavy-duty Dual CNG Hose 11'	5000 psi (345 bar)	
	CNGHOSE 122	Standard NGV-1 Dual CNG Hose, 12'	5000 psi (345 bar)	
	CNGHOSE5	Heavy-duty Dual CNG Hose 13'	5000 psi (345 bar)	
	6102-CNG	CNG Hose Retractor		
	6102-CNG2	CNG Hose Retractor		
	2 Wass Value			

3-Way Valve

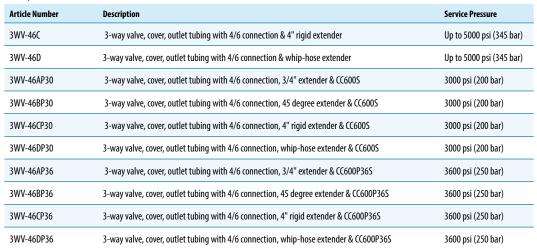


J way valve		
Article Number	Description	Service Pressure
3WV-44	3-way valve, cover & outlet tubing with 4/4 connection	Up to 5000 psi (345 bar)
3WV-44A	3-way valve, cover, outlet tubing with 4/4 connection & 3/4" extender	Up to 5000 psi (345 bar)
3WV-44B	3-way valve, cover, outlet tubing with 4/4 connection & 45 degree extender	Up to 5000 psi (345 bar)
3WV-44C	3-way valve, cover, outlet tubing with 4/4 connection & 4" rigid extender	Up to 5000 psi (345 bar)
3WV-44D	3-way valve, cover, outlet tubing with 4/4 connection & whip-hose extender	Up to 5000 psi (345 bar)
3WV-44AP30	3-way valve, cover, outlet tubing with 4/4 connection, 3/4" extender & CC600S	3000 psi (200 bar)
3WV-44BP36	3-way valve, cover, outlet tubing with 4/4 connection, 45 degree extender & CC600P36S	3600 psi (250 bar)
3WV-44CP36	3-way valve, cover, outlet tubing with 4/4 connection, 4" rigid extender & CC600P36S	3600 psi (250 bar)
3WV-44DP36	3-way valve, cover, outlet tubing with 4/4 connection, whip-hose extender & CC600P36S	3600 psi (250 bar)
3WV-46	3-way valve, cover, outlet tubing with 4/6 connection	Up to 5000 psi (345 bar)
3WV-46A	3-way valve, cover, outlet tubing with 4/6 connection & 3/4" extender	Up to 5000 psi (345 bar)
3WV-46B	3-way valve, cover, outlet tubing with 4/6 connection & 45 degree extender	Up to 5000 psi (345 bar)



3-Way Valve/ continued









CNG Type 2 Fueling System

The OPW CleanEnergy CNG 3-Way Valve and Type 2 Nozzle features the latest in industrial and commercial fueling innovations. A Fueling System which bridges the gap between convenience and comfort, without sacrificing power or reliability. Ergonomically designed to be easy to use, grip and prevent unnecessary wear and tear during the fueling process.



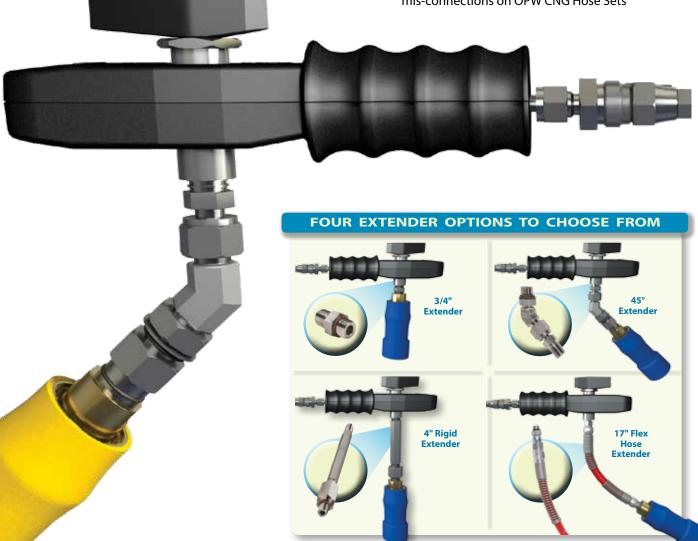
CSA Approved Swagelok G83 High Pressure 3-way Valve



Intelligent Design

OPW Leads the Way in CNG Fueling Innovation, Design and Construction

- Designed to have fewer leak paths than other fueling systems
- Duratuff® Shell construction provides maximum user comfort and protects tubing for added safety of the equipment
- Inlet Tubing Offset designed to eliminate mis-connections on OPW CNG Hose Sets







LPG Equipment

KPS™ LPG Piping

	4
(4

Conductive LPG pipe with permeation barrier

Article Number	Description	Remark	Ø (mm)	Length (m)
KP 50LPG100	LPG pipe 50 mm, conductive, 100 m coil	PN25. Available on request in 40, 60, 80 and 120 m.	0D 50 ID 25	100

Conductive LPG compression fittings, plastic to steel

























KP LPG67

Thread tape for LPG

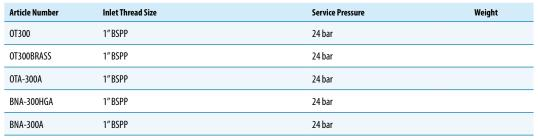
Conductive Li	'G compression tittings, plast	ic to steei	
Article Number	Description	Remark	Pack Size
KP LPG10S	LPG compression coupling, stainless steel		1
KP LPG10-AS-NPT	Straight insert coupling, threaded, stainless steel	NPT 1" male	1
KP LPG10-AS-3/4	Straight insert coupling, threaded, stainless steel	NPT 3/4" male	1
KP LPG10-BS	Straight insert coupling, flange, stainless steel	Flange, 0-ring included	1
Conductive LF	PG flanges		
KP LPG20S	Weldable flange, stainless steel		1
KP LPG21S-NPT	Threaded female flange, stainless steel	NPT 1" female	1
KP LPG22S	Flange halves, stainless steel	Stainless steel, for KP LPG10-BS	1
Conductive LF	G adapters, steel to steel		
KP LPG23S-NPT	Elbow 90°, stainless steel	NPT 1" male x female	1
KP LPG30S-NPT	Straight adapter, stainless steel	NPT 1" male x male	1
KP LPG31S-NPT	Tee coupling, stainless steel	NPT 1" 3 x female	1
KP LPG32S-NPT	Straight adapter, stainless steel	NPT 1" male x female	1
KP LPG33S-NPT	Straight adapter, stainless steel	NPT 1" female/female	1
LPG gaskets a	nd others		
KP LPG16	Flange gasket fiber		1
KP LPG17	0-ring	For LPG10-BS, NBR 70	1
KP LPG29	4 x screw, nut and washer, stainless steel	Stainless steel, for all LPG flanges	1
LPG tools and	bending equipment		
KP LPG50	LPG bending tool		1
KP LPG34	LPG fixing strap and clamps	Stainless steel	1
KP LPG Tools	Tool kit for LPG fittings: Torque wrench with 17 mm socket, hex key 5 mm, 2 cap wrench- es 13 mm and 1 cap wrench 17 mm	Tools for installation of KPS LPG fittings	1

1

LPG Dispensing Equipment

Nozzles







Breakaways and Accessories



Article Number	Inlet Thread Size	Material	Service Pressure
OC123	3/4" BSPP Female		350 psi (24 bar)
0AS400	3/4" BSPP Female	Brass	350 psi (24 bar)

LPG Tank Gauging Probes



- 5	,	
	Article Number	Description
	30-B053-LPG	Model 924B for LPG, 53"/135 cm
	30-B069-LPG	Model 924B for LPG, 69"/175 cm
	30-B077-LPG	Model 924B for LPG, 77"/196 cm
	30-B089-LPG	Model 924B for LPG, 89"/226 cm
	30-B101-LPG	Model 924B for LPG, 101"/257 cm
	30-B113-LPG	Model 924B for LPG, 113"/287 cm
	30-B125-LPG	Model 924B for LPG, 125"/318 cm

Easy and Reliable Tank Gauging

OPW offers reliable and accurate tank gauging systems, providing you with the perfect solution for both larger and smaller stations. Our full range of probes and sensors gives you the options you need for successful monitoring of fuel levels and secondary containment spaces.

The patented SiteSentinel® multi-drop technology allows more probes and sensors to be connected to one single line going back to the console, resulting in lower installation cost.



OPW tank gauging interfaces are intuitive, easy to use and require minimal user training. The color touchscreens present information in a way everyone can understand.

Remote access to the Nano[™] and Integra[™] platforms allows for quick access to fuel stock information from any location. Technicians and OPW technical support can upgrade software, backup information and provide remote support from virtually any location. Tank gauging has never been easier or more reliable than today.



Electronic Fuel Management Systems

• SiteSentinel®



FUEL MANAGEMENT SYSTEMS

SiteSentinel® Integra 100™ System



Consoles

Article Number	Description
INTEGRA 100- NOPRT	SiteSentinel Integra (With Touchscreen Display & No Printer)
INTEGRA 100- PRT	SiteSentinel Integra (With Touchscreen Display & Printer)

Software Options

SLD	24 Hour Continuous Leak Detection (SLD) for SiteSentinel Integra
ACR	Auto Calibration/Reconciliation (ACR) for SiteSentinel Integra, includes PV4 Protocol, Wayne IDPOS Protocol, Block Protocol and Ethernet Dispenser Interface
SF W&M CAL LOCK	

Accessories

30-2015	External Alarm (Light/Buzzer/Silence Switch-Outdoor Rated) 110V
30-2015-230	External Alarm (Light/Buzzer/Silence Switch-Outdoor Rated) 230V
30-0219	OPW Riser Cap and Collar 102mm (4" NPT thread) with grommet - Aluminum

Communication

INTMDM	Internal Modem, for dial-in Access (includes internal Modem with cable)
INTMDM-E	Internal Modem with cable, with dial-out E-mail capability
INTMDM-S	Internal Modem with cable, with dial-out SMS Messaging capability
INTMDM-F	Internal Modem with cable, with dial-out Fax capability

SiteSentinel® Integra 500™ System



Consoles

Article Number	Description
INTEGRA - BBOX	SiteSentinel Integra Blank Door (No Touchsceen Display & No Printer)
INTEGRA - NOPRT	SiteSentinel Integra (With Touchscreen Display & No Printer)
INTEGRA - PRT	SiteSentinel Integra (With Touchscreen Display & Printer)





	•
20-8319	V-Smart Module with PetroNet Interface (No IS Module Installed)
20-8319-E	V-Smart Module with Ethernet Interface (No IS Module Installed)
20-4344	V-Smart 12V Digital IS Module (for SiteSentinel Model Probes and Smart Sensors)
20-4345	V-Smart 24V Analog IS Module (for FECO sensors and standard or AST probes)

Software Options

SLD	24 Hour Continuous Leak Detection (SLD) for SiteSentinel Integra
ACR	Auto Calibration/Reconciliation (ACR) for SiteSentinel Integra includes PV4 Protocol, Wayne IDPOS Protocol, Block Protocol and Ethernet Dispenser Interface
ACR-RIM	ACR Remote Interface Module
Accessories	
20-8312-ISITE	ISITE Output Module - used with the SiteSentinel Integra to provide external control functions in response to alarm conditions (up to 4 modules per console)
30-2015	External Alarm (Light/Buzzer/Silence Switch-Outdoor Rated) 110V
30-2015-230	External Alarm (Light/Buzzer/Silence Switch-Outdoor Rated) 230V
20-7079	Wireless PetroNet Kit - Includes 1 indoor modem assembly, 1 outdoor modem assembly, 2 directional antennas with 20 foot antenna cables.
75-2044	High Gain Antenna Kit for SiteSentinel iSite Wireless Option
30-0219	OPW Riser Cap and Collar 102mm (4" NPT thread) with grommet -Aluminum

V-Smart continued

Communication

INTMDM	Internal Modem, for dial-In Access (includes internal Modem with cable)
INTMDM-E	Internal Modem with cable, with dial-out E-mail capability
INTMDM-S	Internal Modem with cable, with dial-out SMS Messaging capability
INTMDM-F	Internal Modem with cable, with dial-out Fax capability

SiteSentinel® Nano™ System



Article Number	Description
NANO	Proven Technology with a Smaller Footprint - OPW SiteSentinel® Nano™

SiteSentinel® iTouch™ System



Consoles

Article Number	Description	
iTouch-4	Interface Module for 4 probes/sensors	
iTouch-8	Interface Module for 8 probes/sensors	
iTouch-12	Interface Module for 12 probes/sensors	
iTouch-16	Interface Module for 16 probes/sensors	
Options		
20-4324	External Report Printer with wall-mounting bracket and cable	
POS-INT RS232	Port with cable for POS Connection	
DEL-RPT	Delivery Report Capability	
ALM-KIT	Alarm Functions for Probe and Sensors (includes internal buzzer, flashing display warning and one output for external alarm activation)	
ALD-LEAK	In-Tank Leak Detection Capability (requires level 1 probe)	
iTouch AR	Auto-reconciliation	
DENSITY	Density Report Capability (requires Density Measurement Sensor - 1 per probe)	
75-2042	Internal Modem with cable "dial-in" only	
TCP/IP	TCP/IP Interface Option Provides Local & Remote LAN/WAN Access	
20-4325E	Alarm E-Mail Notification Function (includes TCP/IP)	
Accessories		
20-1517-04	Model 1 External Modem Cable	
30-0219	OPW Riser Cap and Collar 102mm (4" NPT thread) with grommet - Aluminum	
30-2015	External Alarm (Light/Buzzer/Silence Switch-Outdoor Rated) 110V	
30-2015-230	External Alarm (Light/Buzzer/Silence Switch-Outdoor Rated) 230V	
54-1110	Printer Paper (per roll) for External Thermal Printer	
20-8312	Output Module - used with the SiteSentinel iTouch to provide control functions in response to alarm conditions (up to 2 modules per console)	
Communication		
Q451314	OPW SmartTalk Basic (Single-Site)	
Q451315	OPW SmartTalk Plus (Multi-Site)	

OPW SmartTalk Premier (Multi-Site competitive product compatible)

SiteSentinel® iSite™ System



Consoles

Article Number	Description	
ISITE-BBOX	SiteSentinel iSite Blank Door (No Touchscreen Display & No Internal Printer)	
ISITE-NOPRT	SiteSentinel iSite (With Touchscreen Display, No Internal Printer)	
ISITE-INTPRT	SiteSentinel iSite (With Touchscreen Display & Internal Printer)	
V-Smart Module Components		
20-8319	V-Smart Module with PetroNet Interface (No IS Module Installed)	
20-8319-E	V-Smart Module with Ethernet Interface (No IS Module Installed)	

Software Options

20-4344 V-Smart

20-4345 V-Smart

SLD	24 Hour Continuous Leak Detection (SLD) for SiteSentinel iSite
ACR	Auto Calibration/Reconciliation (ACR) for SiteSentinel iSite, includes PV4 Protocol, Wayne IDPOS Protocol, Block Protocol and Ethernet Dispenser Interface
ACR-RIM	ACR Remote Interface Module

V-Smart 12V Digital IS Module (for SiteSentinel Model Probes and Smart Sensors)

24V Analog IS Module (for EECO sensors and standard or AST probes)

Accessories

Accessories	
20-8312-ISITE	Output Module - used with the SiteSentinel iSite to provide external control functions in response to alarm conditions (up to 4 modules per console)
30-2015	External Alarm (Light/Buzzer/Silence Switch-Outdoor Rated) 110V
30-2015-230	External Alarm (Light/Buzzer/Silence Switch-Outdoor Rated) 230V
20-7079	Wireless PetroNet Kit - Includes 1 indoor modem assembly, 1 outdoor modem assembly, 2 directional antennas with 20' antenna cables.
75-2044	High Gain Antenna Kit for SiteSentinel iSite Wireless Option
30-0219	OPW Riser Cap and Collar 102mm (4" NPT thread) with grommet -Aluminum

Communication

INTMDM	Internal Modem, for dial-in Access (includes internal Modem with cable)
INTMDM-E	Internal Modem with cable, with dial-out E-mail capability
INTMDM-S	Internal Modem with cable, with dial-out SMS Messaging capability
INTMDM-F	Internal Modem with cable, with dial-out Fax capability
INTMDM-FE	Internal Modem with cable, with dial-out Fax and E-mail capability
INTMDM-FS	Internal Modem with cable, with dial-out Fax and SMS Messaging capability
INTMDM-SE	Internal Modem with cable, with dial-out SMS Messaging and E-mail capability
INTMDM-FES	Internal Modem with cable, with dial-out Fax, E-mail and SMS Messaging capability

SiteSentinel® Magnetostrictive Probes



SiteSentinel® Flex Probes



Article Number	Description
7100V	AST Flex Probe. Large variety of options. Specify tank diameter in your order along with desired number of floats (1 or 2) and number of temperature sensors (1 or 5).

SiteSentinel® Sensors

Smart Discriminating Sump Sensors



	Article Number	Description
	30-0232-DH-10	Discriminating Dispenser Sump Sensor
	30-0232-DH-20	Discriminating STP Sump Sensor
	30-3233-12	Mag Sump Sensor for Dispenser Sump 12" Long
	30-3233-24	Mag Sump Sensor for Dispenser Sump 24" Long

Smart Interstitial & Monitoring Well Sensors



	30-0236-LW	Discriminating Interstitial Sensor (Optical)
*	30-0232-D-20B	Dual Float Brine Sensor for Fiberglass Tanks
	30-0234-HW-01	Interstitial Hydrocarbon Liquid with water indicator
	30-0234-HW-06	6' (183 cm) Hydrocarbon Liquid Sensor with water indicator
	30-0234-HW-15	15' (457 cm) Hydrocarbon Liquid Sensor with water indicator
	30-0234-HW-20	20' (610 cm) Hydrocarbon Liquid Sensor with water indicator



Smart Containment Sensors





Article Number	Description	
30-0231-S	Interstitial Sensor-Float Switch — (Small Plastic)	
30-0231-L	Sump Sensor-Float Switch — (Large Plastic)	
30-0230-S	Liquid Only Float Sensor (Brass) - containment areas/steel tank interstitial	
30-0232-D-10	Dual Float Non-Discriminating Dispenser Sump Sensor	
30-0232-D-20	Dual Float Non-Discriminating STP Sump Sensor	
30-0232-D-10B	Dual Float Brine Sensor for Containment Sump	
30-0232-D-20B	Dual Float Brine Sensor for Fiberglass Tanks	
30-0235-V	Hydrocarbon Vapor Sensor	



Smart Sensor Options and Accessories

Q439600N	Discriminating Dispenser Pan Installation Kit	
Q439601N Discriminating STP Sump Sensor Installation Kit		
Q439447-1	Liquid only Interstitial Sensor Installation Kit (4" riser required)	
30-3207-20.55	20.55" liquid phase sensor	
30-3207-48.15	48.15" liquid phase sensor	



















	30-3206	Interstitial Hydrocarbon Liquid with water indicator
	30-3207-06	6' (183 cm) Hydrocarbon Liquid Sensor
	30-3207-10	10' (305 cm) Hydrocarbon Liquid Sensor
	30-3207-15	15' (457 cm) Hydrocarbon Liquid Sensor
	30-3210-06	6' (183 cm) Hydrocarbon Liquid Sensor with water indicator
	30-3210-15	15' (457 cm) Hydrocarbon Liquid Sensor with water indicator
	30-3210-20	20' (610 cm) Hydrocarbon Liquid Sensor with water indicator
	30-3219-12	Hydrocarbon Liquid Sensor - 12" (30 cm)
	30-3221-1	Sump Sensor - Float Switch
	30-3221-1A	Interstitial Sensor - Float Switch
	30-3221-1B	Interstitial Sensor - Float Switch (Brass)
jar,	30-3221-2	Dual Level Sump/Reservoir Sensor
	30-3222	Hydrocarbon Vapor Sensor
pir.	30-3223	Optical Liquid Sensor
	30-3224	Combo Single Level/Hydrocarbon Liquid Sump Sensor
	30-3225	Combo Dual Level/Hydrocarbon Liquid Sump Sensor

Line Leak Detection

Leak Detection











Leak Detection					
Article Number	Description	Remark	Pack Size		
KP 315AU-G	Alarm unit for leak detection system	Monitors up to 6 leak detection units. Compatible with all major tank gauging systems.	1		
KP 315LD-02	Leak detection unit	ATEX and EN13160 approved leak detection unit with one connection point, including 2 m tubing	1		
KP 315-2M	Signal cable, 2 m	For connection of leak detection unit to alarm unit	1		
KP 315-25M	Signal cable, 25 m	For connection of leak detection unit to alarm unit	1		
KP 315J	EX rated cable connector	For signal cable junctions	1		
KP 315MF	Leak detection manifold, 4 connection points.	Manifold for the leak detection unit, including 10 m tubing, for monitoring of up to 5 pipe lines. For monitoring of more pipes, use two manifolds in series	1		
KP 315LD-02-SET		Includes KP 315LD-02, 315-2M and 315MF	1		

A Mission Without Boundaries

Providing the Best Fueling Solutions for Our Customers

As a company, OPW is a unified, global force joined by a common purpose. Drawing on a broad range of products, innovations and talented resources, OPW aligns its business operations close to the customer. With major operating groups in Europe, Asia, South America and the United States, and a distribution and technical support network that spans the globe, OPW is uniquely positioned to meet the changing needs of a dynamic world. We have the ability, personnel, products and solutions to make our customers' operations more productive, reliable, safe, environmentally responsible and competitive.

Quality Beyond the Status Quo

At OPW, quality is the cornerstone upon which our success has been built. To that end, every year we make substantial investments in people, processes and technology to ensure that our products are second to none. To ensure our industry-leading quality standards, we implement Six Sigma and Continuous Quality Improvement processes, combined with the most sophisticated and advanced test laboratory and test protocols in the industry. In addition,

we utilize unique, robotic automation assembly lines that provide for precision product assembly and unparalleled quality consistency. We are the leader in every aspect of the fueling equipment business,

and have long been the standard upon which all other fueling products are measured.



United States











